McKinney at a Glance

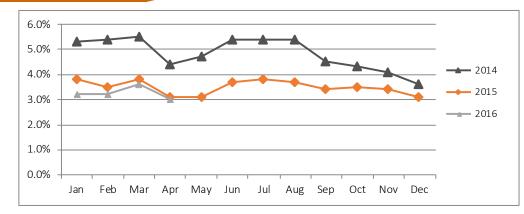
A monthly development report prepared by the McKinney Planning Department

McKinney Population Summary

Year Population Year Population Year Population Year Population 1900* 4,342 1990* 1999 44,000 2008 120,978 21,283 1910* 4,714 23,138 54,369 2009 122,083 1991 2000* 1920* 6,677 1992 2001 58,438 2010* 131,117 24,261 1930* 7,307 1993 25,953 66,990 2011 133,399 2002 1940* 8,555 1994 29,706 2003 76,907 2012 136,666 1950* 10,560 1995 30,173 2004 85,865 2013 140,826 1960* 13,763 1996 31,783 2005 94,733 2014 149,082 1970* 15,193 1997 104,853 2015 34,150 2006 155,142 1980* 16,256 1998 38,700 2007 115,198 161,905 2016

*Official Census figure

McKinney Unemployment Rate



Unemployment Rate published by the Texas Workforce for April 2016

e (Unemployment	Rates
e Commission	McKinney:	3.0
	Collin County:	3.2
Ĺ	Texas:	4.4

ſ

Texas Unemployment Rate is seasonally adjusted

3.0%

3.2%

4.4%

Building Permit Summary

	This	Month ¹	Year to Date ¹			
Development Type	Permits Issued	Construction Dollars	Permits Issued	Construction Dollars		
Single Family	199	\$63,183,363	820	\$280,231,818		
Multi-Family	0@0	\$0	1 @ 200	\$22,081,870		
Non-Residential	4	\$3,050,791	20	\$23,048,396		
Vertical Mixed-Use	0	\$0	0	\$0		

2016 Single Family and Non-Residential permits may include permits issued in the Trinity Falls Municipal Utility District. In May 2016, 11 single family permits valued at \$3,896,067 were issued in the Trinity Falls MUD. In the 2016 calendar year, 109 single family permits valued at \$38,353,699 have been issued in the Trinity Falls MUD and 0 non-residential permits valued at \$0 have been issued.

Note: Non-Residential permits include commercial, institutional, and recreational permits.

Planning Department

221 N. Tennessee St.

In this Edition

- McKinney Unemployment Building Permit Summary

- Engineering & Parks Approved Single Family Lots
- Filed Single Family Lots Building Permit Comparison

at a Glance

- New Construction Summary

- Development Qtrly Summary Development Mthly Summary

Vertical Mixed-Use at a Glance Mixed-Use Otrly Summary Mixed-Use Mthly Summary

Major Projects Map





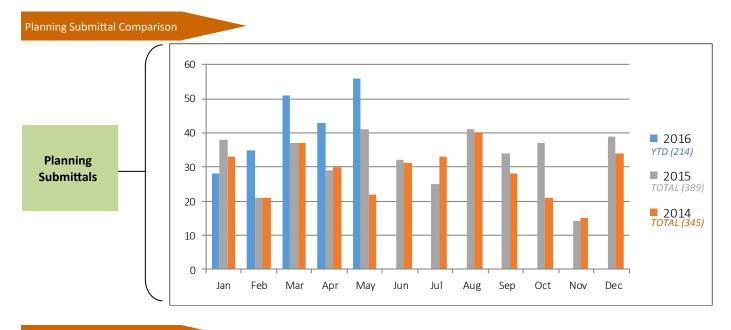
McKinney at a Glance

Planning Submittal Summary

		This	Month			Year	to Date	
			Approved				Approved	
Case Type	Submitted	P&Z	City Council	Staff Review Only	Submitted	P&Z	City Council	Staff Review Only
Pre-Development Meetings ¹	11	n/a	n/a	n/a	70	n/a	n/a	n/a
Zoning ²	4	0	2	n/a	11	0	11	n/a
Site Plans	14	1	2	6	61	10	5	24
Plats	26	4	0	7	96	21	1	33
Architectural Elevations	8	1	0	6	37	5	0	17
Other	4	1	1	0	9	2	10	0
Totals	56	7	5	19	214	38	27	74

¹ Pre-Development Meetings are not included in submittal totals.

² All zoning requests require a recommendation by the Planning and Zoning Commission and final approval by City Council.



Engineering & Parks

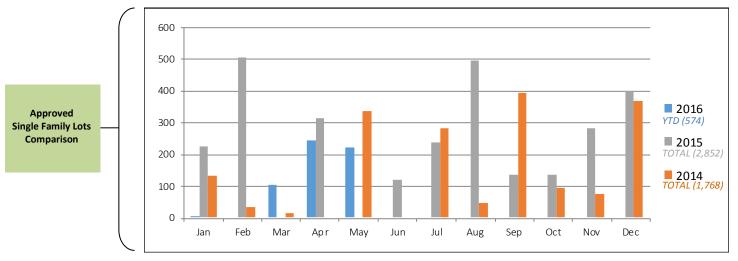
Engineering & Parks Summary

Development Type	This Month	Year to Date
Engineering Development Plans Reviewed	35	160
Engineering CIP Payments Made	33	167
Park CIP Payments Made	12	69

McKinney at a Glance

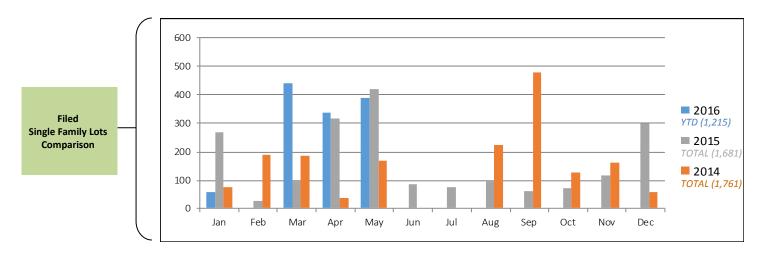
Approved Single Family Lots

	Jan	Feb	Mar	Apr	May	Jun	Jul	Aug	Sep	Oct	Nov	Dec	YTD
2016	5	0	104	243	222								574
2015	225	505	0	315	0	118	239	497	134	135	283	401	2,852
2014	131	32	12	0	335	0	282	46	394	94	74	368	1,768



Filed Single Family Lots

	Jan	Feb	Mar	Apr	May	Jun	Jul	Aug	Sep	Oct	Nov	Dec	YTD
2016	56	0	438	335	386								1,215
2015	71	187	184	33	165	0	0	220	479	126	160	56	1,681
2014	237	98	100	352	0	289	0	64	102	0	301	218	1,761



McKinney at a Glance

Building Permit Comparison

	Single Family Permits (2012-2016)									
		2012	2013			2014		2015 ¹	2016 ²	
	Permits	Valuation	Permits	Valuation	Permits	Valuation	Permits	Valuation	Permits	Valuation
Q1	261	\$88,437,310	419	\$141,467,863	415	\$139,221,302	464	\$159,619,856	432	\$148,976,943
Q2	440	\$150,586,422	678	\$223,774,220	493	\$165,301,479	536	\$179,787,881	388	\$131,254,875
Q3	442	\$147,018,920	402	\$142,829,655	359	\$125,081,104	568	\$191,108,421		
Q4	347	\$117,917,809	363	\$121,164,524	436	\$152,374,960	513	\$173,027,832		
Total	1,490	\$503,960,461	1,862	\$629,236,262	1,703	\$581,978,845	2,081	\$703,543,990	820	\$280,231,818

Multi-Family Permits (2012-2016)

		2012		2013		2014		2015		2016
	Permits	Valuation	Permits	Valuation	Permits	Valuation	Permits	Valuation	Permits	Valuation
Q1	1@334	\$20,000,000	0@0	\$0	1@164	\$12,000,000	1@245	\$21,000,000	1@200	\$22,081,870
Q2	0@0	\$0	0@0	\$0	0	\$0	1@182	\$16,140,948	0@0	\$0
Q3	0@0	\$0	1@418	\$28,859,713	1@7	\$3,360,000	3@884	\$59,845,641		
Q4	1@334	\$26,877,763	0@0	\$0	2@377	\$31,858,075	4@891	\$95,566,810		
Total	2@668	\$46,877,763	1@418	\$28,859,713	4@548	\$47,218,075	9@2,202	\$192,553,399	1@200	\$22,081,870

Non-Residential Permits (2012-2016)

		2012	2013			2014		2015 ¹		2016 ²
	Permits	Valuation	Permits	Valuation	Permits	Valuation	Permits	Valuation	Permits	Valuation
Q1	2	\$255,000	15	\$14,771,400	12	\$20,283,000	10	\$8,309,154	10	\$14,723,451
Q2	11	\$90,639,388	7	\$26,415,000	11	\$26,926,188	18	\$35,825,718	10	\$8,324,945
Q3	16	\$38,797,657	15	\$24,117,500	12	\$51,095,883	24	\$102,586,757		
Q4	10	\$24,771,750	13	\$23,387,500	9	\$14,022,500	19	\$41,205,391		
Total	39	\$154,463,795	50	\$88,691,400	44	\$112,327,571	71	\$187,927,020	20	\$23,048,396

Vertical Mixed-Use Permits (2012-2016)

		2012	2013			2014		2015	2016	
	Permits	Valuation	Permits	Valuation	Permits	Valuation	Permits	Valuation	Permits	Valuation
Q1	2@26	\$7,000,000	2@211	\$18,500,000	0@0	\$0	0@0	\$0	0@0	\$0
Q2	0@0	\$0	0@0	\$0	0@0	\$0	0@0	\$0	0@0	\$0
Q3	0@0	\$0	0@0	\$0	0@0	\$0	0@0	\$0		
Q4	0@0	\$0	0@0	\$0	0@0	\$0	0@0	\$0		

¹ 2015 Single Family and Non-Residential permits may include permits issued in the Trinity Falls Municipal Utility District. In the 2015 calendar year, 241 single family permits, valued at \$83,148,016 were issued in the Trinity Falls MUD and 1 non-residential permit, valued at \$45,000 was issued.

² 2016 Single Family and Non-Residential permits may include permits issued in the Trinity Falls Municipal Utility District. In the 2016 calendar year, 109 single family permits, valued at \$38,353,699 have been issued in the Trinity Falls MUD and 0 non-residential permits valued at \$0 have been issued.

Notes: Non-Residential permits include commercial, institutional, and recreational permits. Permit activity listed by calendar year. Non-residential permits only include new buildings and major additions and do not include minor additions or alterations.

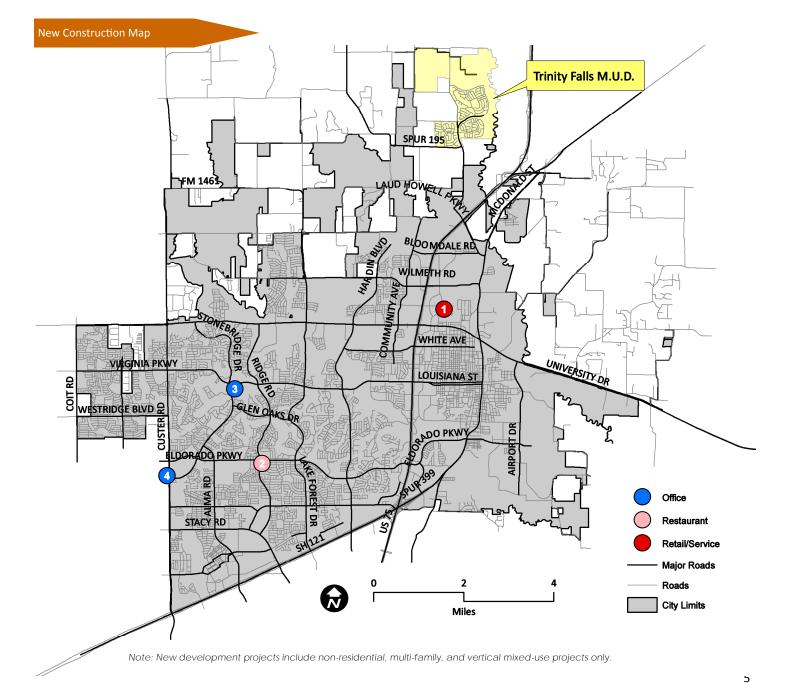
Commercial Construction at a Glance

Commercial Construction in McKinney (as of May 31, 2016)

New Construction Summary

The commercial construction summary below reflects new development projects that have received an approved building permit by the City of McKinney.

Project Name	Туре	Address	New Sq. Ft.	Valuation	Date Permit Issued
1. Caliber Collision	Retail/Service	2090 Redbud Blvd.	16,900	\$1,155,791	5/9/2016
2. Whataburger	Restaurant	6151 Eldorado Pkwy.	3,583	\$1,100,000	5/9/2016
3. Adriatica Office (Bldg. J)	Office	200 Adriatic Pkwy.	3,126	\$475,000	5/5/2016
4. Stonebridge Ranch Office (Bldg. 7)	Office	3900 S. Stonebridge Dr.	4,900	\$320,000	5/11/2016
		New Construction Totals	28,509	\$3,050,791	



2016

Commercial Construction at a Glance

Development Quarterly Summary (Quarter 2: April—June)

Development Type	April 2016	May 2016	June 2016	Qtr 2 Totals (as of May 31)
Office				
New Building Square Footage	12,840	8,026		20,866
Interior Finish-Out Square Footage	4,532	42,060		46,592
Construction Valuation	\$1,118,404	\$1,493,000		\$2,611,404
Retail/Service				
New Building Square Footage	9,180	16,900		26,080
Interior Finish-Out Square Footage	5,218	0		5,218
Construction Valuation	\$1,226,310	\$1,347,391		\$2,573,701
Restaurant				
New Building Square Footage	0	3,583		3,583
Interior Finish-Out Square Footage	1,800	7,777		9,577
Construction Valuation	\$46,800	\$1,473,500		\$1,520,300
Recreation				
New Building Square Footage	1,097	0		1,097
Interior Finish-Out Square Footage	0	0		0
Construction Valuation	\$311,000	\$0		\$311,000
Industrial				
New Building Square Footage	43,292	0		43,292
Interior Finish-Out Square Footage	21,712	725		22,437
Construction Valuation	\$3,590,740	\$300,000		\$3,890,740
Institutional				
New Building Square Footage	0	0		0
Interior Finish-Out Square Footage	0	0		0
Construction Valuation	\$211,594	\$0		\$211,594
Medical				
New Building Square Footage	0	0		0
Interior Finish-Out Square Footage	1,730	0		1,730
Construction Valuation	\$81,000	\$0		\$81,000

2016	Summary	•

	New Buidling Sq. Ft.	Interior Finish Out Sq Ft	Construction Valuation
Q1 (Jan - Mar 2016)	161,682	550,963	\$36,416,630
Q2 (Apr - June 2016)	94,918	85,554	\$11,199,739
Q3 (July - Sept 2016)			
Q4 (Oct - Dec 2016)			

Commercial Construction at a Glance

Commercial building permits issued in McKinney (as of May 31, 2016)

Development Monthly Summary

The projects below reflect non-residential building permits that have been approved by the City of McKinney. Existing businesses may be listed for additions and/or alterations.

	Name	Permit Type	Address	New Building Sq. Ft.	Finish Out Sq. Ft.	Valuation	Date Permit Issued
	Adriatica Office (Bldg. J)	Construction	200 Adriatic Pkwy.	3,126		\$475,000	5/5/2016
	Stonebridge Ranch Office (Bldg. 7)	Construction	3900 S. Stonebridge Dr.	4,900		\$320,000	5/11/2016
	Speculative Lease Space	Finish Out	8951 Collin McKinney Pkwy. (Ste. 101)		4,600	\$48,000	5/19/2016
	Speculative Lease Space	Finish Out	8951 Collin McKinney Pkwy. (Ste. 102)		4,600	\$48,000	5/19/2016
	Speculative Lease Space	Finish Out	8951 Collin McKinney Pkwy. (Ste. 103)		4,600	\$48,000	5/19/2016
Office	Speculative Lease Space	Finish Out	8951 Collin McKinney Pkwy. (Ste. 104)		4,600	\$48,000	5/19/2016
ç	Triton	Finish Out	7850 Collin McKinney Pkwy. (Ste. 103)		2,480	\$120,000	5/23/2016
	Apex Restaurant Group	Finish Out	7850 Collin McKinney Pkwy. (Ste. 201)		2,199	\$120,000	5/23/2016
	Premier Business Centers	Alteration	5900 S. Lake Forest Dr. (Ste. 300)		11,719	\$100,000	5/23/2016
	Allstate	Finish Out	3128 Hudson Crossing (Bldg. G, Ste. 1)		1,032	\$46,000	5/24/2016
	Hope Hardware Offices	Alteration	214 E. Louisiana St.		2,384	\$45,000	5/11/2016
	Edward Jones	Finish Out	3128 Hudson Crossing (Bldg. G, Ste. 2)		1,032	\$45,000	5/11/2016
	B&B Roadway Security Solutions	Finish Out	5900 S. Lake Forest Dr. (Ste. 230)		2,814	\$30,000	5/24/2016
			TOTAL:	8,026	42,060	\$1,493,000	

vice	Name	Permit Type	Address	New Building Sq. Ft.	Finish Out Sq. Ft.	Valuation	Date Permit Issued
'Ser	Caliber Collision	Construction	2090 Redbud Blvd.	16,900		\$1,155,791	5/9/2016
tail/	West Hill Shopping Center (Façade Improvements)	Alteration	208 N. Central Expy.		0	\$150,000	5/6/2016
Ret	TUPPS Brewery (reroof)	Alteration	721 Anderson St.		0	\$41,600	5/20/2016
			TOTAL:	16,900	0	\$1,347,391	

ŧ		Permit Type	Address	New Building Sq. Ft.	Finish Out Sq. Ft.	Valuation	Date Permit Issued
2	Whataburger	Construction	6151 Eldorado Pkwy.	3,583		\$1,100,000	5/9/2016
	Wendy's	Alteration	1951 Eldorado Pkwy.		3,297	\$325,000	5/29/2016
6 A	Gather	Alteration	207 E. Louisiana St.		4,480	\$48,500	5/6/2016
			TOTAL:	3,583	7,777	\$1,473,500	

eation	Name	Permit Type	Address	New Building Sq. Ft.	Finish Out Sq. Ft.	Valuation	Date Permit Issued
ecre	n/a						
æ -			TOTAL:	0	0	\$0	

strial	Name	Permit Type	Address	New Building Sq. Ft.	Finish Out Sq. Ft.	Valuation	Date Permit Issued
npu	Raytheon	Alteration	2501 W. University Dr.		725	\$300,000	5/24/2016
-			TOTAL	0	725	\$300,000	

Commercial permits issued in McKinney (as of May 31, 2016)

Development Monthly Summary (cont.)

utional	Name	Permit Type	Address	New Building Sq. Ft.	Finish Out Sq. Ft.	Valuation	Date Permit Issued
stit	n/a						
5			TOTAL:	0	0	\$0	

dical	Name	Permit Type	Address	New Building Sq. Ft.	Finish Out Sq. Ft.	Valuation	Date Permit Issued
Ae	n/a						
			TOTAL:	0	0	\$0	

TOTAL NON-RESIDENTIAL:	28.509	50,562	\$4,613,891

Vertical Mixed-Use at a Glance

Vertical Mixed-Use Projects in McKinney (as of May 31, 2016)

Vertical Mixed-Use Quarterly Summary (Quarter 2: April—June)

Development Type	April 2016	May 2016	June 2016	Qtr 2 Totals (as of May 31)
Office				
New Building Square Footage	0	0		0
Interior Finish-Out Square Footage	0	0		0
Construction Valuation	0	0		\$0
Retail/Service				
New Building Square Footage	0	0		0
Interior Finish-Out Square Footage	0	0		0
Construction Valuation	0	0		\$0
Multi-Family				
New Building Square Footage	0	0		0
Interior Finish-Out Square Footage	0	0		0
Construction Valuation	0	0		0
Other*				
New Building Square Footage	0	0		0
Interior Finish-Out Square Footage	0	0		0
Construction Valuation	0	0		\$0

*Includes courtyards, parking, and independent senior living

Note: Existing businesses may be listed for additons and/or alteration permits. Construction valuation for vertical mixed-use developments does not include a breakdown by use type.

>		New Building Sq. Ft.	Interior Finish Out Sq. Ft.	Construction Valuation
2016 mmar	Q1 (Jan - Mar 2016)	0	0	\$0
2016 Summai	Q2 (Apr - June 2016)	0	0	\$0
S	Q3 (July - Sept 2016)			
	Q4 (Oct - Dec 2016)			
	Grand Total (2016)	0	0	\$0

Vertical Mixed-Use Projects in McKinney (as of May 31, 2016)

New Vertical Mixed-Use

Office	New Business Name	Permit Type	Address	New Building Sq. Ft.	Finish Out Sq. Ft.	Valuation	Date Permit Issued
	n/a						
			TOTAL:	0	0	\$0	

il/Service	New Business Name	Permit Type	Address	New Building Sq. Ft.	Finish Out Sq. Ft.	Valuation	Date Permit Issued
etail	n/a						
Å.			TOTAL:	0	0	\$0	

lti-Family	New Business Name	Permit Type	Address	New Building Sq. Ft.	Finish Out Sq. Ft.	Valuation	Date Permit Issued
Jup	n/a						
2 .			TOTAL:	0	0	\$0	

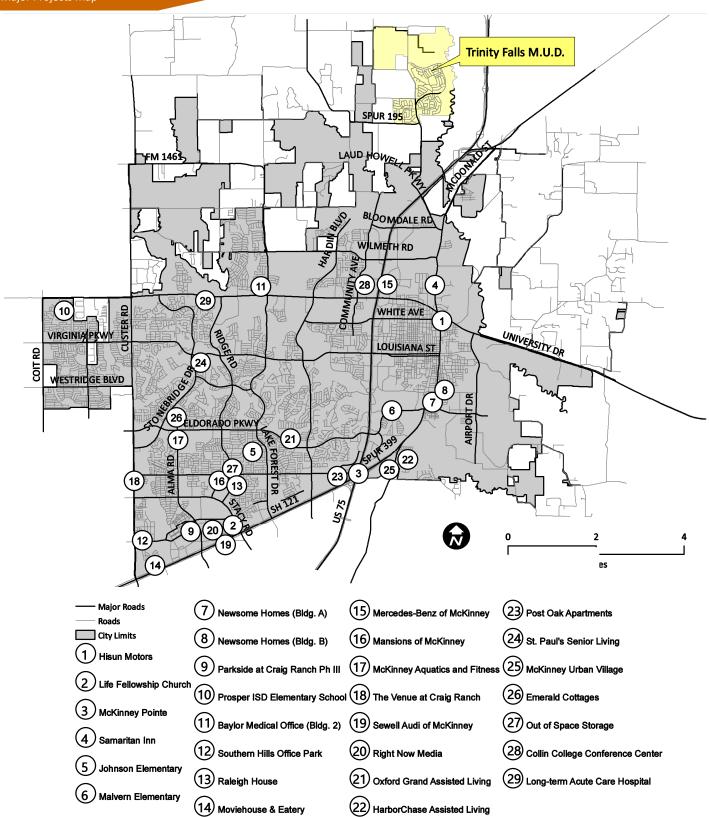
Other	New Business Name	Permit Type	Address	New Building Sq. Ft.	Finish Out Sq. Ft.	Valuation	Date Permit Issued
-	n/a						
			TOTAL:	0	0	\$0	

TOTAL VERTICAL MIXED-USE	0	0	\$0		
--------------------------	---	---	-----	--	--

Note: Existing businesses may be listed for additions and/or alteration permits. Construction valuation for vertical mixed-use developments does not include a breakdown by use type.

Major Projects at a Glance

Major Projects Map



Major Projects at a Glance

Major Projects Descriptions

Project numbers correspond to map legend on page 11.



Hisun Motors 1020 N. McDonald St. Valuation: \$3 million Permit Issuance: April 2016



Life Fellowship Church 6400 Henneman Way Valuation: \$4.7 million Permit Issuance: February 2016



McKinney Pointe 2401 McKinney Ranch Pkwy. Valuation: \$22 million Permit Issuance: January 2016



Samaritan Inn 1514 McDonald St. Valuation: \$5.5 million Permit Issuance: January 2016



Johnson Elementary (MISD) 3400 Ash Ln. Valuation: \$3.2 million Permit Issuance: January 2016



Malvern Elementary (MISD) 1100 Eldorado Pkwy. Valuation: \$2.6 million Permit Issuance: January 2016



Newsome Homes (Bldg. A) 1450 Amscott St. Valuation: \$9.4 million Permit Issuance: December 2015



Newsome Homes (Bldg. B) 203 McMakin St. Valuation: \$6.2 million Permit Issuance: December 2015



Parkside at Craig Ranch Phase III 6130 Alma Rd. Valuation: \$48.4 million Permit Issuance: November 2015



Prosper ISD Elementary School 1551 Prestwick Hollow Dr. Valuation: \$20 million Permit Issuance: November 2015



Baylor Scott & White Medical Office (Bldg 2) 2550 W. University Dr. Valuation: \$8.9 million Permit Issuance: November 2015



Southern Hills Office Park 8951 Collin McKinney Pkwy. Valuation: \$1.7 million Permit Issuance: November 2015



Raleigh House 4450 S. Ridge Rd. Valuation: \$31.5 million Permit Issuance: October 2015



Moviehouse & Eatery 8450 SH 121 Valuation: \$5.5 million Permit Issuance: October 2015



Mercedes-Benz of McKinney 2080 N. Central Expwy. Valuation: \$12 million Permit Issuance: September 2015



Mansions of McKinney 6600 McKinney Ranch Pkwy. Valuation: \$37 million Permit Issuance: August 2015

Major Projects at a Glance

Major Projects Descriptions

Project numbers correspond to map legend on page 11.



McKinney Aquatics and Fitness 3003 Alma Rd. Valuation: \$30.2 million Permit Issuance: August 2015



The Venue at Craig Ranch 4651 S. Custer Rd. Valuation: \$21 million Permit Issuance: August 2015



Sewell Audi of McKinney 6650 SH 121 Valuation: \$12.4 million Permit Issuance: August 2015



Right Now Media 6300 Henneman Way Valuation: \$6 million Permit Issuance: August 2015



Oxford Grand Assisted Living 2851 Orchid Dr. Valuation: \$9.3 million Permit Issuance: July 2015



HarborChase Assisted Living 265 Plateau Dr. Valuation: \$6.6 million Permit Issuance: June 2015



Post Oak Apartments 2601 McKinney Ranch Pkwy. Valuation: \$16.1 million Permit Issuance: May 2015



St. Paul's Square Senior Living 375 Adriatic Pkwy. Valuation: \$15.1 million Permit Issuance: May 2015



McKinney Urban Village 201 McKinney Village Pkwy. Valuation: \$21 million Permit Issuance: January 2015



Emerald Cottages 2551 Alma Rd. Valuation: \$3.6 million Permit Issuance: November 2014



Out of Space Storage 3920 S. Ridge Rd. Valuation: \$3 million Permit Issuance: October 2014



Collin College Conference Center 2300 Community Ave. Valuation: \$4.6 million Permit Issuance: August 2014



Long-term Acute Care Hospital 6601 W. University Dr. Valuation: \$10 million Permit Issuance: July 2014

For any questions or suggestions about this publication, please contact Steven Doss, Planning Department at (972) 547-7403 or at sdoss@mckinneytexas.org. This publication can be made available upon request in alternative formats, such as Braille, large print, audiotape or computer disk. Requests can be made by calling 972-547-2694 (Voice) or email at <u>contact-adacompliance@mckinneytexas.org</u>. Please allow at least 48 hours for your request to be processed.