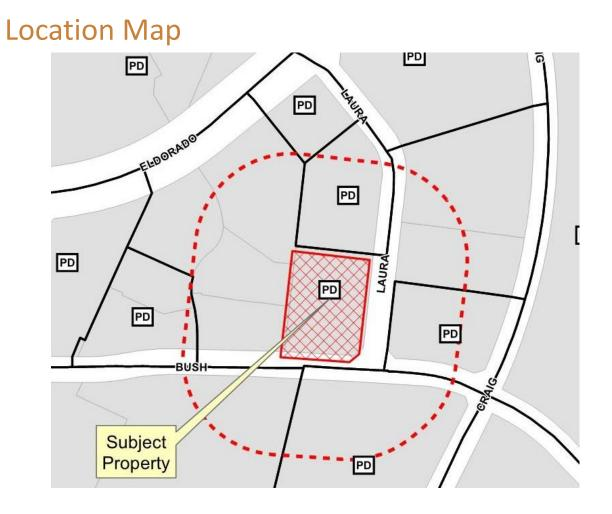
Medical/General Offices

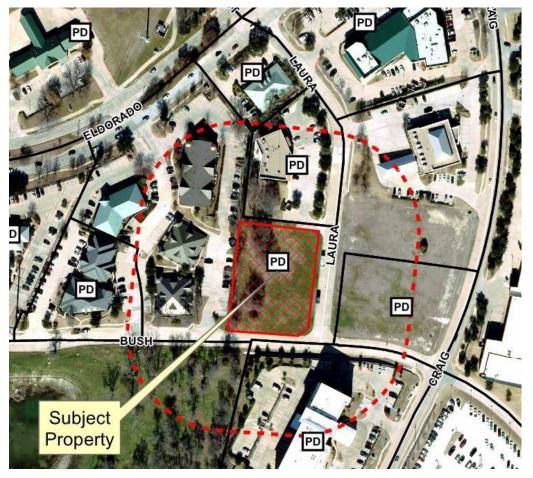
17-025SP





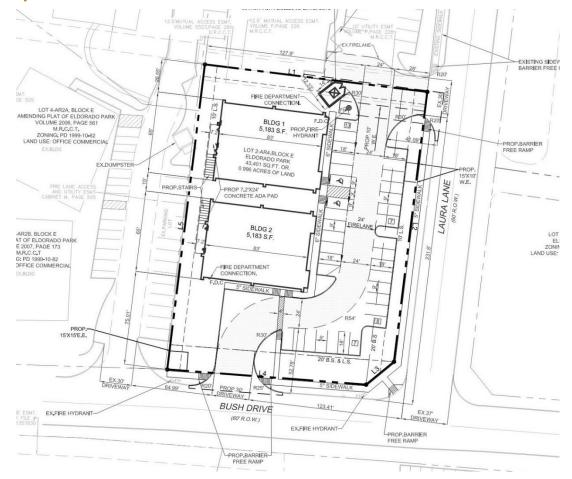


Aerial Exhibit



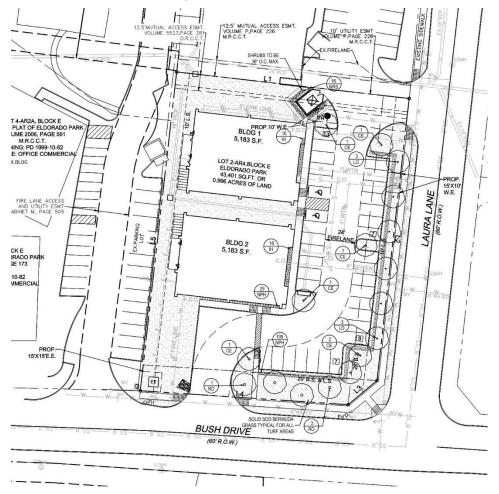


Proposed Site Plan





Proposed Landscape Plan






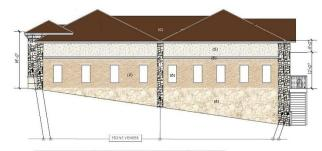
Proposed Elevations



EAST ELEVATION	FAÇADE MATERIAL PERCENTAGES	50, FT.	5
SCALE 1/8" 1'O"	STONE VENEER	645	51.95
	BRICK	112	- 25
	HARD-COAT STUCCO	358	28.85
	CAST STONE	129	10.35







NORTH ELEVATION	FAÇADE MATERIAL PERCENTAGES	SQ. FT.	5
\$CALE 1/8" - 1"-0"	STONE VENEER.	332	20.9%
	BRICK	478	50.1%
	HARD-COAT STUCCO	298	18.7%
	FIELDSTONE	480	30.35



