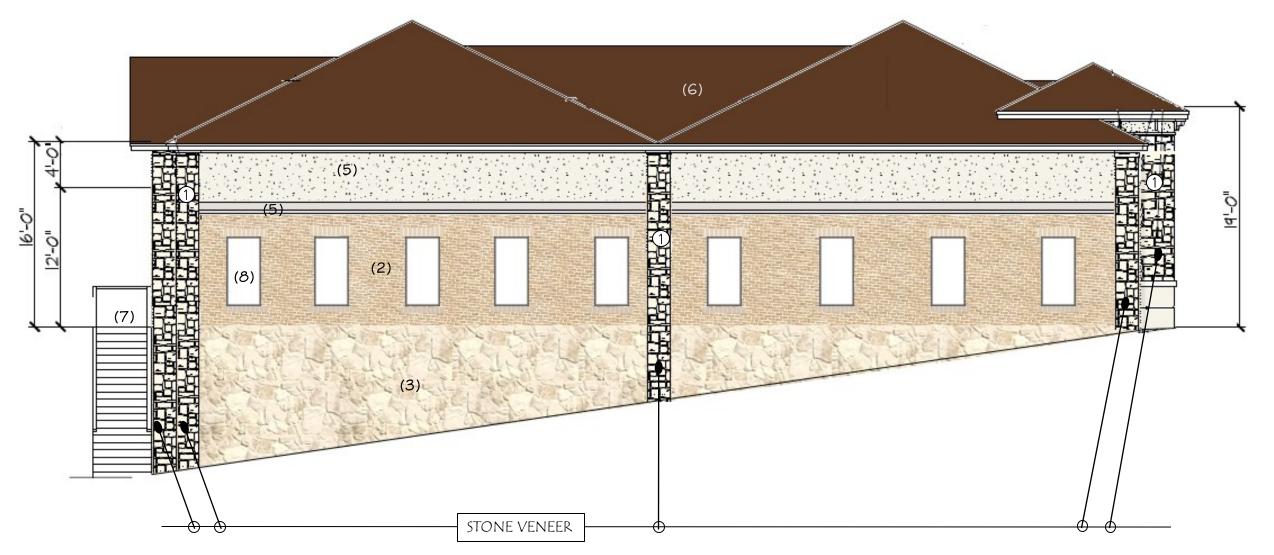
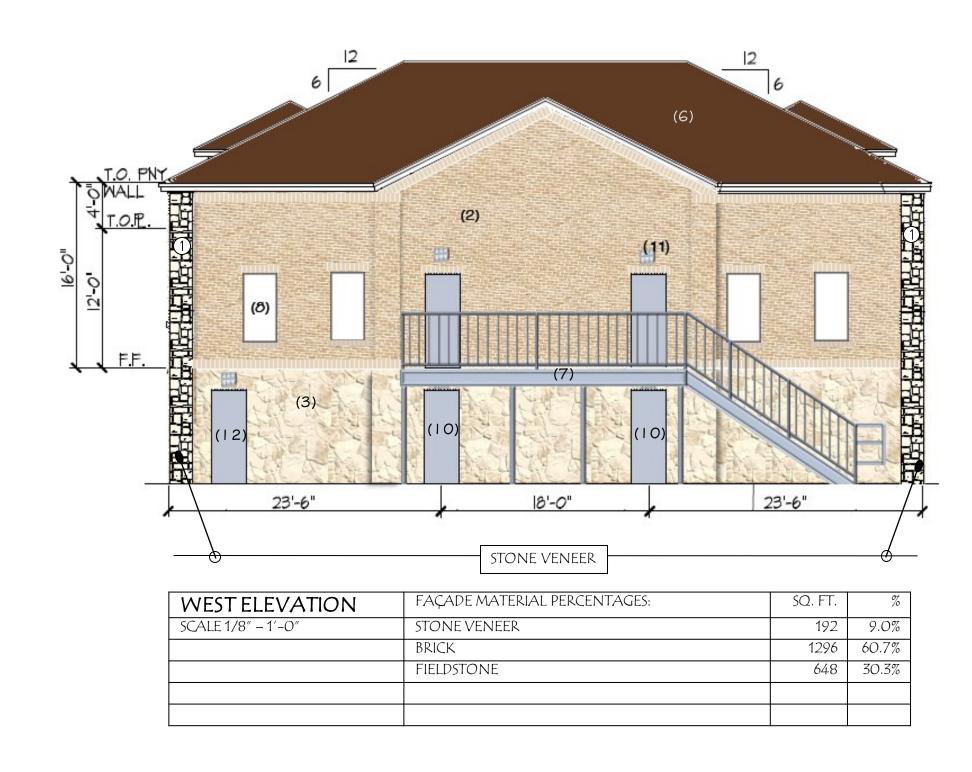
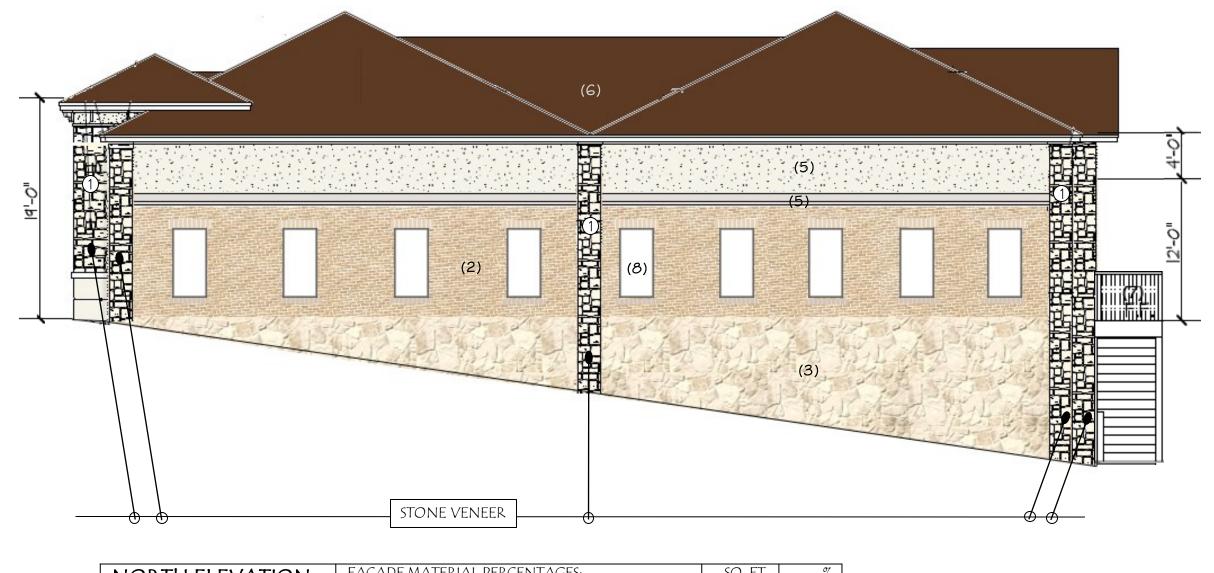


EASTELEVATION	FAÇADE MATERIAL PERCENTAGES:	SQ. FT.	%
SCALE 1/8" – 1'–0"	stone veneer	646	51.9%
	BRICK	112	9%
	HARD-COAT STUCCO	358	28.8%
	CAST STONE	128	10.3%

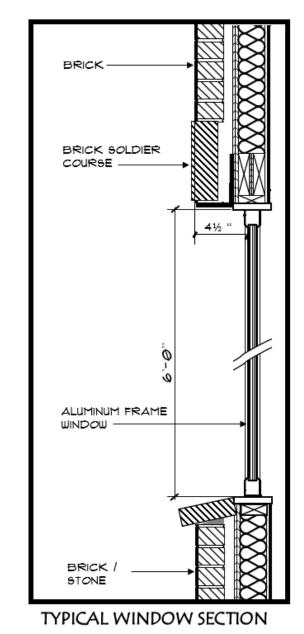


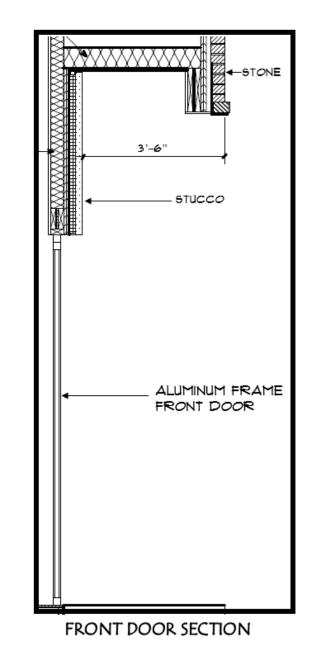
SOUTH ELEVATION	FAÇADE MATERIAL PERCENTAGES:	SQ. FT.	%
SCALE 1/8" – 1'-0"	stone veneer	332	20.9%
	BRICK	478	30.1%
	HARD-COAT STUCCO	296	18.7%
	FIELDSTONE	480	30.3%





E VENEER	332 478	20.9% 30.1%
	478	30.19
-COAT STUCCO	296	18.79
STONE	480	30.39
>	TONE	TONE 480





- All mechanical units shall be screened from public view as required by the zoning
- All windows shall be recessed from masonry for compliance with fenestration
- All exterior glass shall be low-E with low reflectivity level (less than or equal to 27%)
- This Elevations drawing shows 1 building. The actual site will have 2 identical buildings (Building 1 & Building 2) side-by-side with the same elevations.

REFERENCE NOTES:

- (1) STONE VENEER
- (2) BRICK
- (3) FIELDSTONE
- (4) CAST STONE
- (5) HARD-COAT STUCCO
- (6) STANDING SEAM METAL
- (7) OUTSIDE STAIRS ADA EGRESS WITH REFUGE
- (8) WINDOWS (DOUBLE PANE, Low-E)
- (9) STOREFRONT DOUBLE DOOR
- (10) EXTERIOR DOORS
- (11) LIGHTS
- (12) RISER ROOM DOOR

RECEIVED By Planning Department at 2:18 pm, Mar 16, 2017

DLOGIES LLC E PROPERTIES CLOT 2-AR4, BLK. I MCKINNEY, TX TECHNOL NUSTONE FOR A NUSTONE FOR A LANE

FOR AND

ELEVATION F BUILDING 1 A BUILDING 2