

#### McKinney, TX

Key Findings 2017




The NCS is presented by NRC in collaboration with ICMA

Leaders at the Core of Better Communities

ICN

#### **About NRC**



- 20 years conducting survey research for local government
- Wrote the books on citizen surveying
- Industry pioneers
- Long-term partnerships with ICMA and NLC
- Charter members of AAPOR Transparency Initiative

#### **About The NCS**

#### Community Livability

- Community Characteristics
- Governance
- Participation

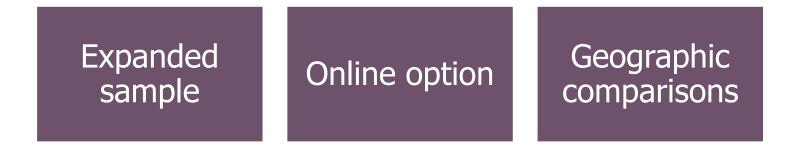


#### **Facets of Community Livability**

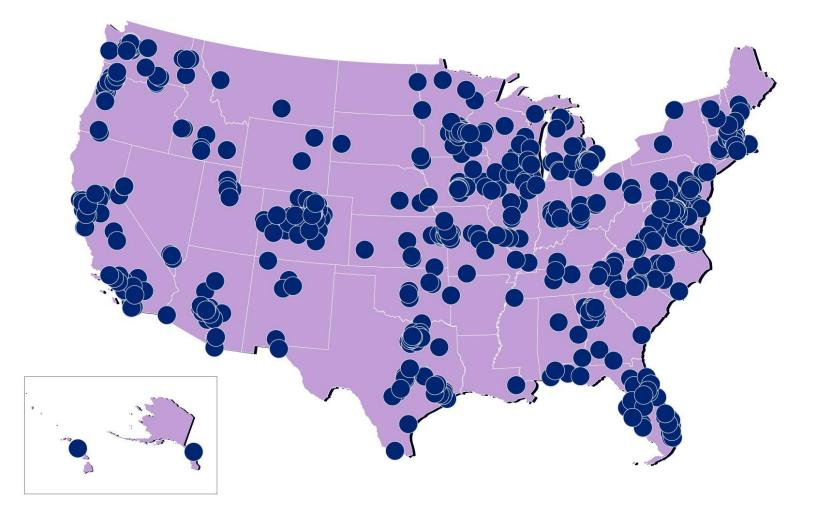


#### **The NCS & McKinney**

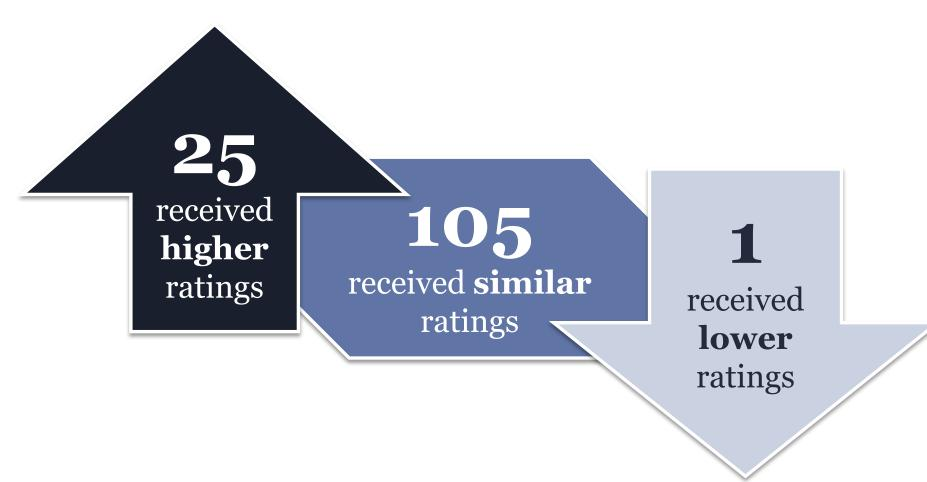
- First year conducting The NCS
- Scientific sample of 1,800 households
  - 296 returned surveys; 17% response rate
  - ±6% margin of error

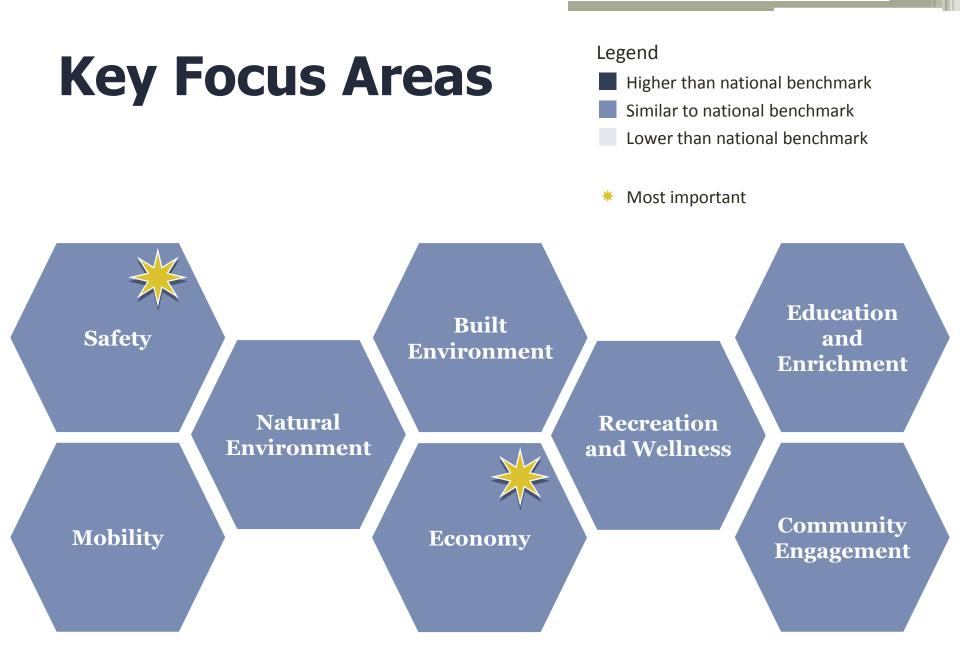


#### **National Benchmark Comparisons**



#### **2017 National Benchmark Comparisons**

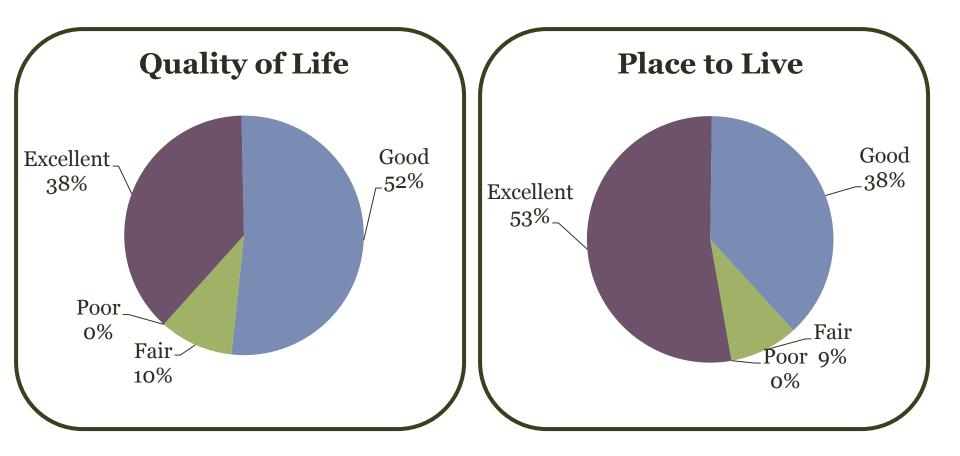






# McKinney residents enjoy a high quality of life

#### **Quality of Life in McKinney**



#### **Aspects of Community Quality**



Place to raise children



Overall image



Neighborhoods

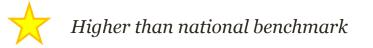


Overall appearance






excellent or good



#### Priorities for Improving Quality of Life



high or medium priority



# Safety is a top community priority

#### **Resident Loyalty**



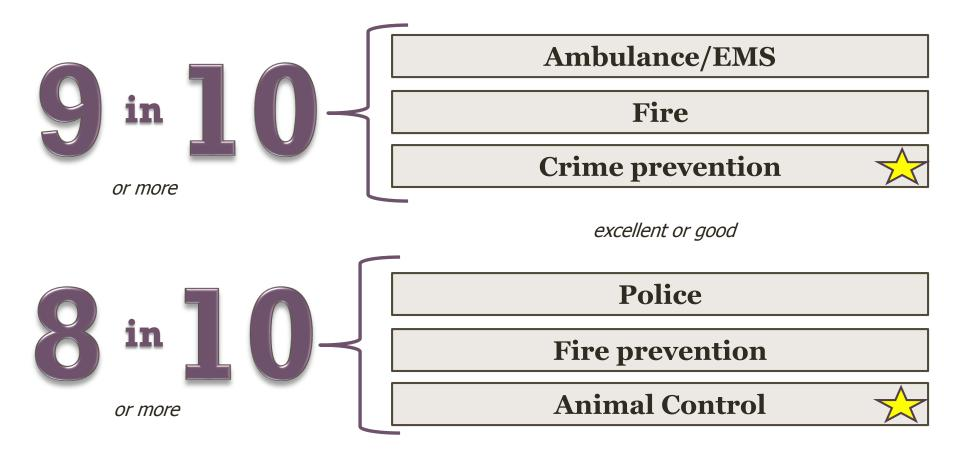
# 90% would *recommend living* in McKinney and **85% plan on remaining** in the City


very or somewhat likely

#### **Feelings of Safety**



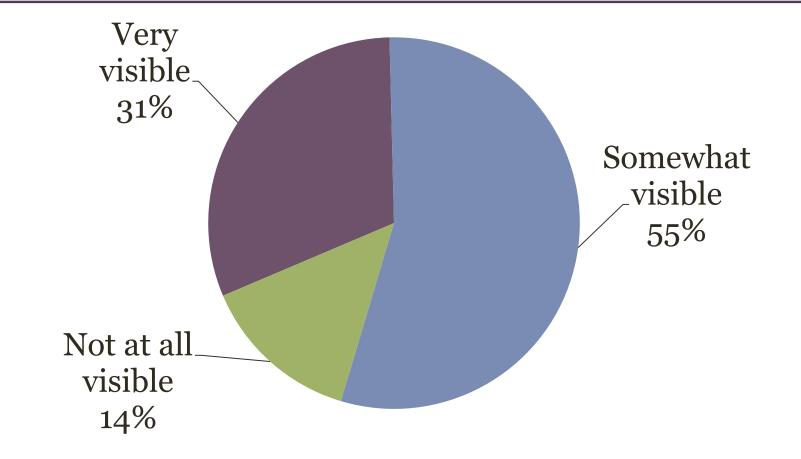
#### **Safety Services**





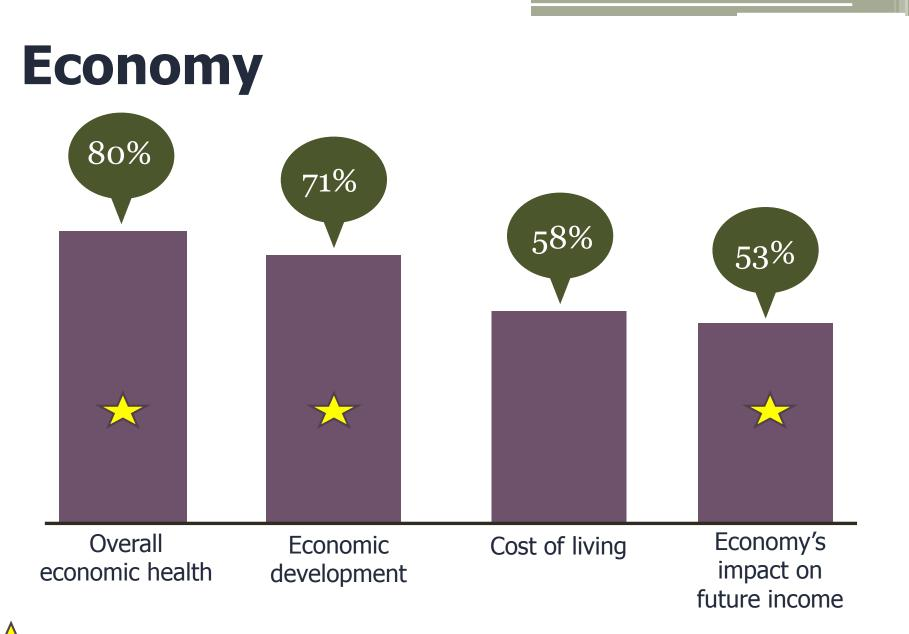
#### **McKinney Police Visibility**

How visible is the McKinney Police Department in your neighborhood and throughout the City (marked cars, foot, bike or mounted patrols)?





### The Economy is an important and positive community feature



Kigher than national benchmark

\*Percent excellent or good or percent very or somewhat positive

#### **Working in McKinney**



McKinney as a place to work

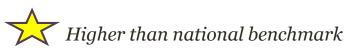
70%

excellent or good

**Employment** opportunities

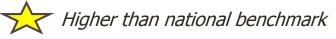
50%

excellent or good



#### **Businesses, Services and Downtown**





## **Special Topics**

#### **City Priorities**

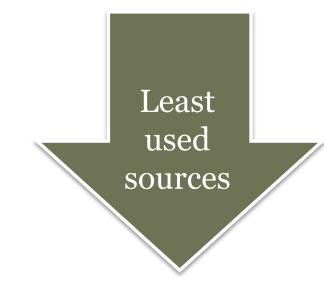
	High priority	Medium priority
Public safety/fire rescue services		75% 19% 95%
Open space and new parks	47%	42% 90%
New transportation infrastructure	48%	42% 90%
Historic downtown parking	47%	42% 88%
Libraries	29%	56% 85%
Public transportation	37%	43% 80%
Centralized City Hall/City offices in historic downtown	24%	47% 70%

#### **Sources of Information**

Most used sources • City website

- Word-of-mouth
- City electronic newsletter
- City communications via social media





- Local newspapers
- City Council or other public meetings
- Talking with City officials

#### **Airport Development Options**

#### Continue to develop as a general 28% **68%** 39% and corporate aviation airport **Pursue future commercial** aviation options in addition to 61% 28% 33% corporate and general aviation

■ Prefer a lot ■ Somewhat prefer

#### Conclusions

Safety is an *important* community feature

McKinney is a great place to live

The Economy in McKinney is strong

#### **Using Survey Results**

50

Monitor trends in resident opinion

Measure government performance

Inform budget, land use, strategic planning decisions

**Benchmark service ratings** 



#### **THE NCS**<sup>™</sup> The National Citizen Survey<sup>™</sup>

#### Thank you!

Ashly Perez de Tejada Survey Consultant – Presenter

Audrey Silliman Survey Specialist – Project Manager

National Research Center, Inc. 2955 Valmont Road Suite 300 Boulder, CO 80301 303-444-7863 • nrc@n-r-c.com www.n-r-c.com



NARC National Research Center Inc