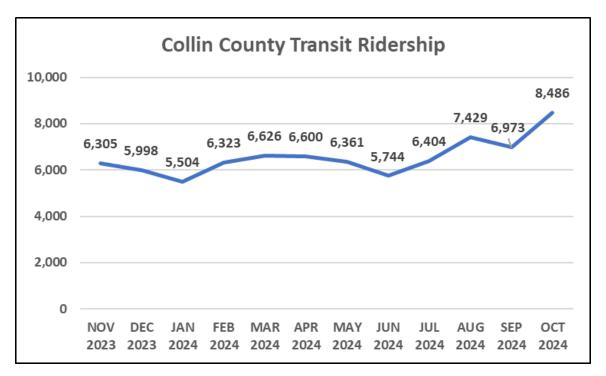


Collin County Transit - Ridership

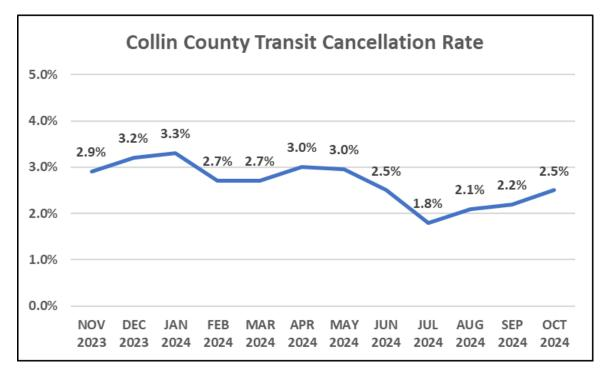


- 2022 Average Weekday Ridership = 102
- 2023 Average Weekday Ridership = 222
- 2024 Average Weekday Ridership* = 260



^{*} January 2024 - October 2024

Collin County Transit – Cancellations

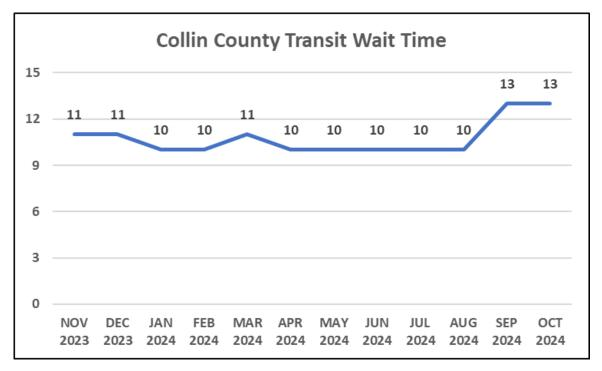


- 2022 Average Cancellation Rate = 4.1%
- 2023 Average Cancellation Rate = 3.9%
- 2024 Average Cancellation Rate* = 2.7%



^{*} January 2024 – October 2024

Collin County Transit – Wait Time

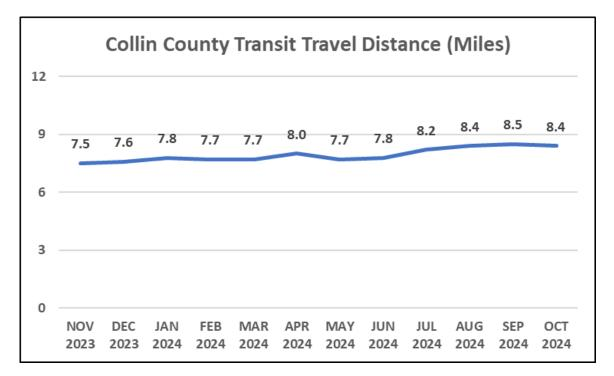


- 2022 Average Wait Time = 17 minutes
- 2023 Average Wait Time = 11 minutes
- 2024 Average Wait Time* = 11 minutes



^{*} January 2024 - October 2024

Collin County Transit – Travel Distance

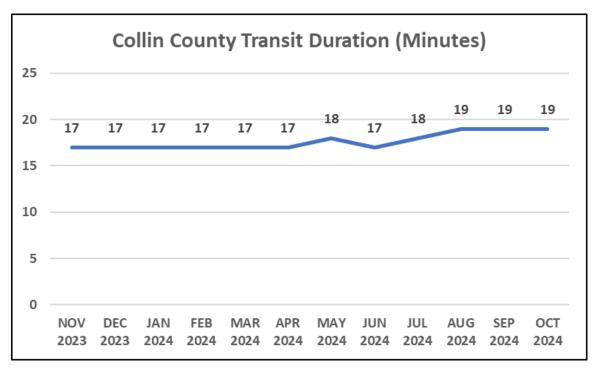


- 2022 Average Travel Distance = 6.9 miles
- 2023 Average Travel Distance = 7.2 miles
- 2024 Average Travel Distance* = 7.9 miles



^{*} January 2024 - October 2024

Collin County Transit – Duration

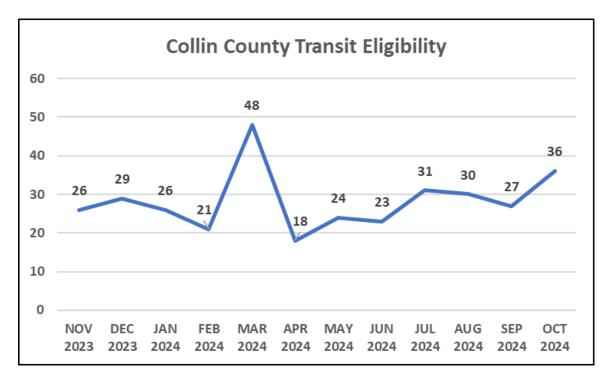


- 2022 Average Duration = 18 minutes
- 2023 Average Duration = 16 minutes
- 2024 Average Duration* = 18 minutes



^{*} January 2024 - October 2024

Riders Approved for Service

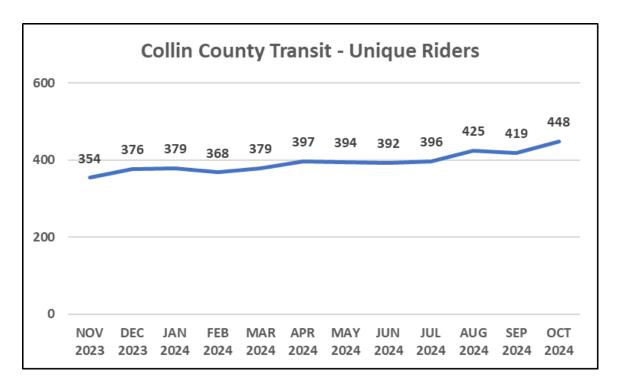


- 2022 Total Customers Approved = 467
- 2023 Total Customers Approved = 382
- 2024 Total Customers Approved* = 284



^{*} January 2024 - October 2024

Unique Riders



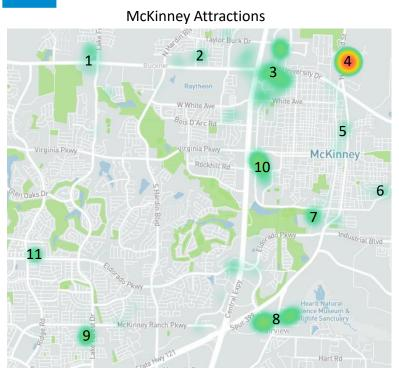
- 2022 Average Unique Riders = 188
- 2023 Average Unique Riders = 329
- 2024 Average Unique Riders* = 394



^{*} January 2024 - October 2024



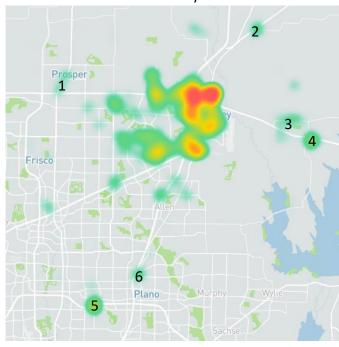
Collin County Transit Heat Maps



- 1 Baylor Scott & White
- 2 Residential
- 3 Shopping / Fresenius
- 4 Samaritan Inn
- 5 Residential
- 6 Residential

- 7 McKinney Senior Recreation Center
- 8 Medical City / Residential
- 9 Walmart
- 10 Residential
- 11 Shopping





- 1 Shopping
- 2 Residential
- 3 Residential

- 4 Residential
- 5 My Possibilities
- 6 DART Parker Road Station



Please contact:

Ryan McCutchan
Project Manager II
rmccutchan@dart.org
(214) 279-2844



