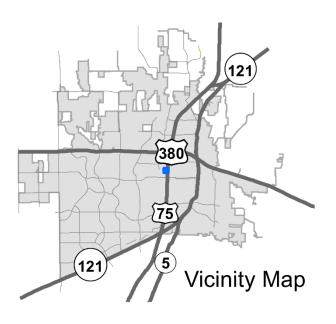
# Best Price Auto SUP

22-0003SUP

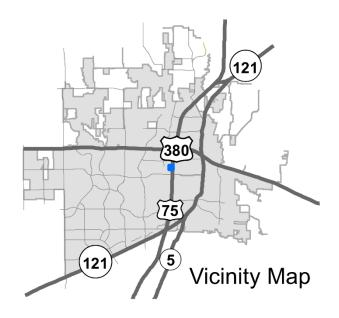
## **Location Map**



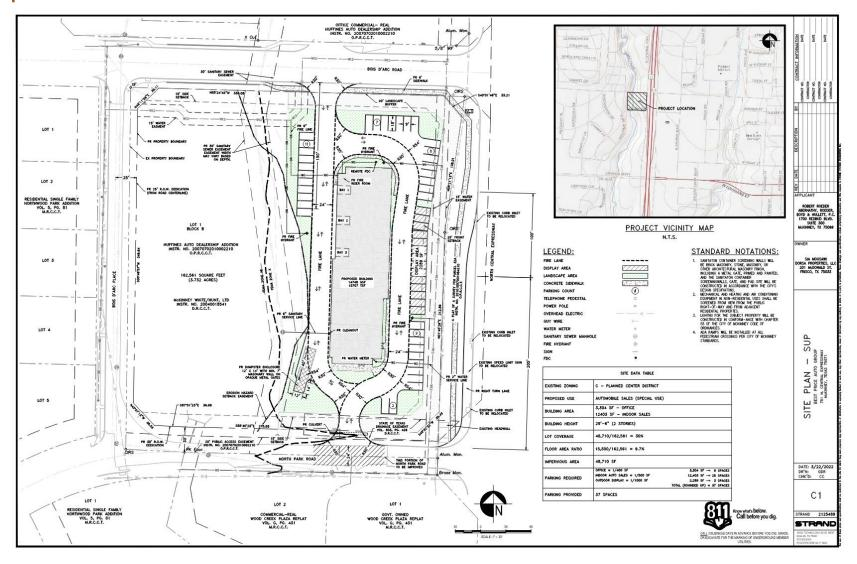


#### **Aerial Exhibit**

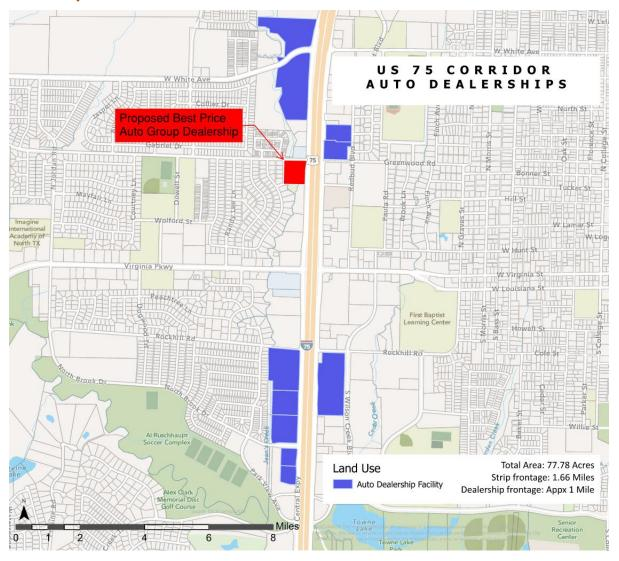




#### **Proposed SUP Exhibit**



#### **Existing Dealership Exhibit**



## Proposed Landscape Plan



	L	ANDSCAPE REQUIREMEN	ITS			
		STREET TREE REQUIREMENT	S			
STREET FRONTAGE	LINEAR FEET	REQUIREMENTS	REQUIRED	PROVIDED		
BOIS D'ARC ROAD	370	1 CANOPY TREE / 40 LF	10	7 PROPOSED TREES PLUS 3 EXISTING TREES		
NORTH CENTRAL EXPRESSWAY	387	1 CANOPY TREE / 40 LF	10	10		
NORTH PARK ROAD	350	1 CANOPY TREE / 40 LF	9	9 EXISTING TREES		
BOIS D'ARC PLACE	383	1 CANOPY TREE / 40 LF	NOPY TREE / 40 LF 10			
	STREET YARD LAND	SCAPE AND LANDSCAPE SETE	BACK REQUIREMENTS	***		
LOCATION	LOCATION STREET YARD		LANDSCAPE SETBACK REQUIRED	LANDSCAPE SETBACK PROVIDED		
BOIS D'ARC ROAD	15' SETBACK	96%	20 FT	20 FT		
NORTH CENTRAL EXPRESSWAY	25' SETBACK	82%	20 FT	20 FT		
NORTH PARK ROAD	15' SETBACK	96%	20 FT	20 FT		
BOIS D'ARC PLACE	15' SETBACK	100%	10 FT	10 FT		
ROW CORNER CLIP			30 FT	30 FT		
	PARKI	NG LOT LANDSCAPE REQUIRE	MENTS			
PARKING LANDSCAPE	REQU	JIREMENTS.	REQUIRED	PROVIDED		
ISLAND	ONE ISLAND / TE	RMINUS PARKING ROW	10	10		
PARKING TREE	ONE CANOPY TE	EE / 10 SPACES EE / PARKING ISLAND; ITHIN EVERY PARKING	10	10		
LANDSCAPE IN ISLAND	MAXIN	YES				

NO TREE SHALL BE PLANTED CLOSER THAN FOUR FEET TO A RIGHT-OF-WAY LINE NOR CLOSER THAN EIGHT FEET TO A PUBLIC UTILITY LINE-WATER OR SEWER.

ALL REQUIRED LANDSCAPE AREAS SHALL BE PROVIDED WITH AN AUTOMATIC UNDERGROUND IRRIGATION SYSTEM WITH RAIN AND FREEZE SENSORS. THE IRRIGATION SYSTEM SHALL BE DESIGNED BY A QUALIFIED PROFESSIONAL AND INSTALLED BY A LICENSED IRRIGATOR.

CANOPY TREE	CODE	QTY	BOTANICAL / COMMON NAME	SIZE	HEIGHT	SPREAD	REMARKS	
0	50	7	QUERCUS SHUMARDII SHUMARD RED OAK	100GAL 4*CAL	12'-14'	8'-10"	CONTAINER GROWN: FULL HEAD; BRANCHING AT +/- 6"; MATCHED.	
0	CE .	11	ULMUS CRASSIFOLIA CEDAR ELM	100GAL 4*CAL	12'-14'	8'-10'	CONTAINER-GROWN; FULL HEAD; MATCHED.	
ORNAMENTAL TREE	CODE	QTY	BOTANICAL / COMMON NAME	SIZE	HEIGHT	SPREAD	REMARKS	
0	ст	30	WITEX AGNUS-CASTUS CHASTE TREE	30GAL 2°CAL	87-107	4'-6'	MULTI-TRUNK; WELL ROOTED	
SHRUBS	CODE	QTY	BOTANICAL / COMMON NAME	SIZE	HEIGHT	SPREAD	REMARKS	
<b>E</b>	RY	362	HESPERALOE PARVIFLORA RED YUCCA	3G	18*	18"	PULL-TO-GROUND; PLANT 24" O.C.	
0	TS	147	LEUCOPHYLLUM CANDIDUM TEXAS SAGE	3G	12"	18"	FULL; PLANT 30" O.C.	
0	DWM	308	MYRICA PUSILIA DWARF SOUTHERN WAX MYRTLE	SG	36"	24"	TAWAKONI PLANT FARM PLANT 36" D.C.	
MULCH/GRAVEL	3000	QIY	BOTANICAL / COMMON NAME					
	MUL	8,078 SF	SHREDDED HARDWOOD MULCH	80			TREE UNDERSTORY DOUBLE SHREDDED HARDWOOD MULCH. INSTALL MULCH AT 3" DEPTH.	
SOD/SEED	CODE	QTY	BOTANICAL / COMMON NAME				language and the second	
	SOD	24,938 SF	CYNODON DACTYLON'TIPWAY 419' TIFWAY 419' BERMUDA GRASS	<b>(</b> )			INSTALL ON A" OF SCREENED TOPSOIL REE OF DEBRIS, GRAVEL, AND/OR ROCKS, PLANT GRASS EDGE TO EDGE WITH STAGE RED IONIES, TOPDRESS WITH STARP SAND BANKED TO FILL JOINTS, BOLL TO EUMENATE UNDULATIONS AND PROVIDE COMPLETE SOIL COMPLETE SOIL CONTACT.	
STEEL EDGING	CODE	QTY	DESCRIPTION					
	STEEL EDGING	925 LF	INSTALL STEEL EDGING 1/8" X 4" WITH 12" STAKES, GREEN IN COLOR. ONLY INSTALL WHERE SHOWN ON PLANS.					



BEST PRICE AUTO GROUP

LP1.01

### **Proposed Elevations**

