Date Created: Sep 16, 2022

## McKinney CVB

For the Month of August 2022

Table Of Contents
Trend McKinney, TX+
Response McKinney, TX+
Multi-Segmt
Multi-Segment
Response Tier 1+
Response Tier 2+
Response City of Georgetown, TX
Response City of Edmond, OK+
Response Plano, TX+
Response Allen, TX+
Response Frisco, TX+
Help



Corporate North American Headquarters T : +1 (615) 824 8664 destininfo@str.com www.str.com International Headquarters T : +44 (0)207 922 1930 industryinfo@str.com www.str.com

2022 © CoStar Group. This STR Report is a publication of STR, LLC and STR Global, Ltd., CoStar Group companies, and is intended solely for use by paid subscribers. The information in the STR Report is provided on an "as is" and "as available" basis and should not be construed as investment, tax, accounting or legal advice. Reproduction or distribution of this STR Report, in whole or part, without written permission is prohibited and subject to legal action. If you have received this report and are NOT a subscriber to this STR Report, please contact us immediately. Source: 2022 STR, LLC / STR Global, Ltd. trading as "STR".

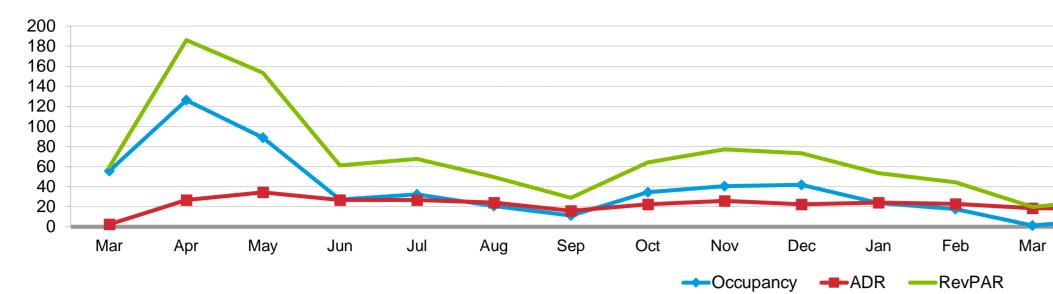
9

13

## Tab 2 - Trend McKinney, TX+

McKinney CVB For the Month of August 2022

## Monthly Percent Change

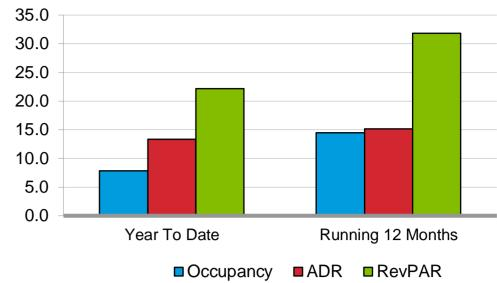


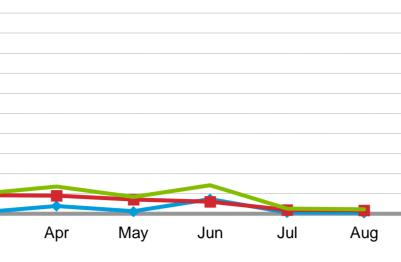
Concernance (17)         Notice (17)																									
Intervery         No.         0.0         0.3         0.3         0.0         0.3         0.0         0.3         0.0         0.3         0.0         0.3         0.0         0.3         0.0         0.3         0.0         0.3         0.0         0.3         0.0         0.3         0.2         0.3         0	Occupancy (%)					20	21								20	)22					Year To Date		Ru	nning 12 Months	<i>i</i>
List Wei         460         32.5         32.5         32.5         32.5         32.5         32.5         42.5         43.5         43.6         40.7         13.5         77.0         67.5         71.7         67.5         71.7         67.5         72.5		Mar	Apr	Мау	Jun	Jul	Aug	Sep	Oct	Nov	Dec	Jan	Feb	Mar	Apr	Мау	Jun	Jul	Aug	2020	2021	2022	2020	2021	2022
Present Grave       Sy7       U.1       0.99       Y2       Su1       A.25       1.2       3.93       0.6       4.7       2.0       1.7       1.3       7.7       2.3       1.60       1.2       1.50       1.3       1.7       2.3       1.60       1.2       1.50	This Year	70.0	67.8	71.7	66.9	70.5	63.2	62.8	70.5	68.5	63.7	61.6	69.7	70.9	73.0	73.4	76.7	71.3	63.8	49.1	64.9	70.0	53.7	60.1	68.8
AR       No       No <th< td=""><td>Last Year</td><td>45.0</td><td>30.0</td><td>38.0</td><td>52.6</td><td>53.3</td><td>52.4</td><td>56.4</td><td>52.5</td><td>48.7</td><td>45.0</td><td>49.8</td><td>59.2</td><td>70.0</td><td>67.8</td><td>71.7</td><td>66.9</td><td>70.5</td><td>63.2</td><td>70.6</td><td>49.1</td><td>64.9</td><td>69.0</td><td>53.7</td><td>60.1</td></th<>	Last Year	45.0	30.0	38.0	52.6	53.3	52.4	56.4	52.5	48.7	45.0	49.8	59.2	70.0	67.8	71.7	66.9	70.5	63.2	70.6	49.1	64.9	69.0	53.7	60.1
Num         Num         Num         And         Ang         Sep         Jun         Peb         Num         Ang         Ang <td>Percent Change</td> <td>55.7</td> <td>126.1</td> <td>88.9</td> <td>27.3</td> <td>32.1</td> <td>20.5</td> <td>11.2</td> <td>34.3</td> <td>40.6</td> <td>41.7</td> <td>23.6</td> <td>17.7</td> <td>1.3</td> <td>7.7</td> <td>2.3</td> <td>14.6</td> <td>1.2</td> <td>1.0</td> <td>-30.4</td> <td>32.2</td> <td>7.8</td> <td>-22.1</td> <td>11.9</td> <td>14.4</td>	Percent Change	55.7	126.1	88.9	27.3	32.1	20.5	11.2	34.3	40.6	41.7	23.6	17.7	1.3	7.7	2.3	14.6	1.2	1.0	-30.4	32.2	7.8	-22.1	11.9	14.4
Num         Num         Ant         Ang         Sop         Ord         May         Ope         May         Ang         May         May <td></td>																									
Tex No.         Mar.         Aur.         Mar.	ADR					20	21								20	)22					Year To Date		Ru	nning 12 Months	<i>i</i>
$ \begin{array}{  c c c c c c c c c c c c c c c c c c $				May								Jan							Aug	2020		2022			
Percent Charge       2.3       9.8       9.4.3       9.8       9.4.3       9.8       9.4.4       9.4.2       9.2.6 <t< td=""><td></td><td></td><td></td><td></td><td></td><td></td><td></td><td></td><td></td><td></td><td></td><td></td><td></td><td></td><td></td><td></td><td></td><td></td><td></td><td></td><td></td><td></td><td></td><td></td><td></td></t<>																									
Number         Numer         Numer         Numer <td></td> <td>74.19</td> <td></td>		74.19																							
Virt Alst         Apr         A	Percent Change	2.3	26.5	34.3	26.6	26.7	24.2	15.8	22.3	26.0	22.4	24.0	22.8	18.5	17.9	14.3	11.9	3.8	3.4	-10.0	12.5	13.3	-6.3	4.7	15.2
Virt Alst         Apr         A																									
$ \begin{array}{ c c c c c c c c c c c c c c c c c c c$	RevPAR								•		_													-	
Last Year         33.8         1660         24.06         07.01         33.17         36.35         46.37         63.07         33.31         30.26         33.42         42.51         53.16         61.00         50.46         63.35         64.30         62.65         55.31         64.30         62.65         55.31         64.30         62.65         55.31         64.30         62.65         55.31         64.30         62.65         55.31         64.30         62.65         55.31         64.06         27.10         43.67         44.67         72.44         73.3         44.55         20.0         26.91         93.2         5.0         44.57         47.10         44.57         47.10         44.57         47.10         44.57         47.10         44.57         47	This Veer							•							•										
Persame Denge       93.3       198.0       193.6       61.2       67.4       4.06       20.7       71.1       73.4       83.3       44.5       20.0       26.9       16.8       26.2       5.0       4.44       -57.3       4.68       22.1       17.2       31.8         Supply       Mer       Apr       Mar       Jun       Ju																									
Supply         Mar         Mary         Mary <t< td=""><td></td><td></td><td></td><td></td><td></td><td></td><td></td><td></td><td></td><td></td><td></td><td></td><td></td><td></td><td></td><td></td><td></td><td></td><td></td><td></td><td></td><td></td><td></td><td></td><td></td></t<>																									
Strapp         Mar         Ar         Ar         Ar         Mar         Ar         Mar         Ar         Mar         Ar         Mar         Ar         Mar         Ar	Percent Change	59.3	186.0	153.0	01.2	67.4	49.0	20.7	64.3	77.1	73.4	53.3	44.5	20.0	20.9	16.9	28.2	5.0	4.4	-37.3	48.0	22.1	-27.0	17.2	31.8
Strapp         Narr         Arr         Narr         Arr         Narr         Arr         Narr         Arr         Narr         Arr         Narr         Strap          Strap         S						20	21								20	122					Vear To Date		Bu	nning 12 Months	
This Year         48,670         47,100         48,670         47,1	Supply	Mar	Apr	May	Jun			Sen	Oct	Nov	Dec	Jan	Feb	Mar			Jun	.lul	Aug	2020		2022		-	
Last Year       48.670       47.100       48.670 <td>This Year</td> <td></td> <td></td> <td>•</td> <td></td> <td></td> <td></td> <td>•</td> <td></td> <td></td> <td></td> <td></td> <td></td> <td></td> <td>•</td> <td></td>	This Year			•				•							•										
Percent Change       0.0												-							-						
Nor         Solution		0.0																							
Definition         Mar         Apr         May         Jun         Jul         Aug         Sep         Oct         Nov         Dec         Jan         Feb         Mar         Apr         May         Jun         Jul         Aug         Sep         Oct         Nov         Dec         Jan         Feb         Mar         Apr         May         Jun         Jul         Aug         Sep         Oct         Nov         Dec         Jan         Feb         Mar         Apr         May         Jun         Jul         Aug         Sep         Oct         Nov         Dec         Jan         Feb         Mar         Apr         May         Jul         Aug         Sep         Oct         Nov         Dec         Jan         Sep																									
Mar         Apr         May         Jun         Jul         Aug         Spe         Oct         Nov         Dec         Jan         Apr         May         Jun         Jul         Aug         Spe         Oct         Nov         Dec         Jan         Apr         May         Jun         Jul         Aug         Spe         Oct         Nov         Dec         Jan         Apr         May         Jun         Jul         Aug         Spe         Spec	Domand					20	21								20	)22					Year To Date		Ru	nning 12 Months	وَ ا
Last Year       21,866       14,116       18,478       24,762       25,57       26,517       26,562       22,552       21,855       24,233       26,033       34,066       31,916       34,897       31,520       34,296       30,742       23,21       18,739       247,703       341,510       308,004       344,658         Percent Change       55.7       126.1       88.9       27.3       32.1       20.5       11.2       34.3       40.6       41.7       31.9       25.5       8.0       31,916       34,897       31,520       34,296       30,742       23.4116       187,399       247,703       341,50       344,658       -9.8       11.9       9.5       -9.8       11.9       9.5         Revenue       Mar       Apr	Demanu	Mar	Apr	Мау	Jun	Jul	Aug	Sep	Oct	Nov	Dec	Jan	Feb	Mar	Apr	Мау	Jun	Jul	Aug	2020	2021	2022	2020	2021	2022
Percent Change       55.7       126.1       88.9       27.3       32.1       20.5       11.2       34.3       40.6       41.7       31.9       25.5       8.0       14.9       9.2       22.3       7.9       7.7       -20.0       32.2       15.0       -9.8       11.9       19.5         Revenue       Mar       Apr       May       Jul       Aug       Sep       Oct       Nov       Dec       Jul       Apr       Mar       Aug       Sep       2.686,587       2.690,368       3,810,726       3,408,688       3,705,645       3,843,390       3,483,559       2.948,318       1.9       19.5         This Year       2.686,597       2.517,839       2.909,088       2.809,207       3,110,726       2.646,782       2.599,348       3,093,842       2.828,518       2.660,364       2.886,197       2.517,839       2.907,088       2.809,207       3,110,726       2.646,782       2.524,066       1.507,105       1.626,410       1.686,618       2.686,97       2.517,839       2.907,088       2.809,207       3,110,726       2.646,782       2.90,303       1.1.9       9.3       9.3       9.3       9.3       9.3       9.3       9.3       9.3       9.3       9.3       9.3       9.3	This Year	34,066	31,916	34,897	31,520	34,296	30,742	29,563	34,305	32,248	31,026	31,968	32,681	36,804	36,658	38,094	38,541	37,012	33,124	187,399	247,703	284,882	308,004	344,658	412,024
Revenue         Mar         Apr         Jun         Jun         Jun         See         Jun         Feb         Mar         Apr         Mar         Jun         See	Last Year	21,886	14,116	18,478	24,762	25,953	25,517	26,582	25,542	22,936	21,895	24,233	26,033	34,066	31,916	34,897	31,520	34,296	30,742	234,116	187,399	247,703	341,510	308,004	344,658
RevenueMarAprMayJunJulAugSepOctNovDecJanAprMayJunJulAugColo20212022202220222022202320202021202020212020202120202021202020212020202120202021202020212020202120202021202020212020202120202021202020132013202120	Percent Change	55.7	126.1	88.9	27.3	32.1	20.5	11.2	34.3	40.6	41.7	31.9	25.5	8.0	14.9	9.2	22.3	7.9	7.7	-20.0	32.2	15.0	-9.8	11.9	19.5
RevenueMarAprMayJunJulAugSepOctNovDecJanFebMarAprMayJunJulAug2020202120202020202020212020202020212020201320202013202020132020201320202013												1													
Mar         Apr         Mar         Apr         Mar         Apr         Mar         Apr         Aug         Aug <td>Revenue</td> <td></td> <td>_</td> <td></td> <td>_</td> <td></td> <td></td> <td></td> <td></td> <td></td> <td>_</td> <td></td> <td></td> <td></td> <td></td> <td></td> <td>_</td> <td></td> <td></td> <td></td> <td></td> <td></td> <td></td> <td>-</td> <td></td>	Revenue		_		_						_						_							-	
Last Year       1,623,721       880,303       1,171,169       1,743,153       1,857,801       1,768,997       2,019,071       1,883,561       1,597,157       1,001,705       2,566,597       2,517,839       2,990,078       2,809,207       3,110,726       2,646,782       18,794,771       13,546,208       20,136,267       27,394,532       23,173,761         Percent Change       59.3       186.0       153.6       61.2       67.4       49.6       28.7       64.3       77.1       73.4       63.6       54.1       28.0       35.4       24.8       36.8       12.0       11.4       13.764,703       20,136,267       27,394,532       23,153,854       27,137,761         Percent Change       59.3       186.0       13.60       61.2       67.4       49.6       28.7       64.3       77.1       73.4       63.6       54.1       28.0       36.8       12.0       11.4       13.546,208       20,136,267       27.39       48.6       30.3       11.55       17.2       37.7         Census Props       19       19       19       19       19       19       20       20       20       20       20       20       20       20       20       20       20       20       20 <td></td> <td></td> <td>•</td> <td></td> <td></td> <td></td> <td></td> <td>•</td> <td></td> <td></td> <td></td> <td></td> <td></td> <td></td> <td>•</td> <td>-</td> <td></td> <td></td> <td></td> <td></td> <td></td> <td></td> <td></td> <td></td> <td></td>			•					•							•	-									
Percent Change       59.3       186.0       153.6       61.2       67.4       49.6       28.7       64.3       77.1       73.4       63.6       54.1       28.0       36.8       12.0       11.4       -27.9       48.6       30.3       -15.5       17.2       37.7         Census %       Mar       Apr       Mag       Jun       Jul       Aug       Sep       Oct       Nov       Dec       Jan       Feb       Mar       Apr       Mag       Jun       Aug       Sep       Census %       19       19       19       19       19       19       19       20 <t< td=""><td></td><td></td><td></td><td></td><td></td><td></td><td></td><td></td><td></td><td></td><td></td><td></td><td></td><td></td><td></td><td></td><td></td><td></td><td></td><td></td><td></td><td></td><td></td><td></td><td></td></t<>																									
Mar       Apr       May       Jun       Jul       Aug       Sep       Oct       Nov       Dec       Jan       Apr       May       Jul       Aug         Census Props       19       19       19       19       19       19       19       19       19       19       19       20																									
Census 70MarAprMayJunJulAugSepOctNovDecJanAprMayJunJulAugCensus Props19191919191919192020202020Census Rooms1570<	Percent Change	59.3	186.0	153.6	61.2	67.4	49.6	28.7	64.3	//.1	73.4	63.6	54.1	28.0	35.4	24.8	36.8	12.0	11.4	-27.9	48.6	30.3	-15.5	17.2	37.7
Census 70MarAprMayJunJulAugCensus Props19191919191919192020202020Census Rooms1570 <td></td> <td></td> <td></td> <td></td> <td></td> <td>20</td> <td>21</td> <td></td> <td></td> <td></td> <td></td> <td></td> <td></td> <td></td> <td>20</td> <td>122</td> <td></td> <td></td> <td></td> <td></td> <td></td> <td></td> <td></td> <td></td> <td></td>						20	21								20	122									
Census Props       19       19       19       19       19       19       19       19       20       20       20       20       20         Census Rooms       1570       1570       1570       1570       1570       1570       1570       1570       1570       1570       1570       1570       1570       1675 </td <td>Census %</td> <td>Mar</td> <td>Apr</td> <td>Mav</td> <td>Jun</td> <td></td> <td></td> <td>Sep</td> <td>Oct</td> <td>Nov</td> <td>Dec</td> <td>Jan</td> <td>Feb</td> <td>Mar</td> <td></td> <td></td> <td>Jun</td> <td>Jul</td> <td>Aug</td> <td></td> <td></td> <td></td> <td></td> <td></td> <td></td>	Census %	Mar	Apr	Mav	Jun			Sep	Oct	Nov	Dec	Jan	Feb	Mar			Jun	Jul	Aug						
Census Rooms       1570       1570       1570       1570       1570       1570       1675       1675       1675       1675	Census Props											i i i i i i i i i i i i i i i i i i i													
		1570																							
	% Rooms Participants	93.0	93.0	93.0	93.0	93.0	88.2	93.0	93.0	93.0	93.0	93.4	93.4	93.4	93.4	93.4	93.4	93.4	93.4						

A blank row indicates insufficient data.

2022 © CoStar Group. This STR Report is a publication of STR, LLC and STR Global, Ltd., CoStar Group companies, and is intended solely for use by paid subscribers. The information is prohibited and subject to legal action. If you have received this report and are NOT a subscriber to this STR Report, please contact or this STR Report, please contact or this STR Report, in whole or part, without written permission is prohibited and subject to legal action. If you have received this report and are NOT a subscriber to this STR Report, please contact us immediately. Source: 2022 STR, LLC / STR Global, Ltd. trading as "STR".

## **Overall Percent Change**





#### Tab 3 - Response McKinney, TX+

McKinney CVB

For the Month of August 2022

								2020	)							2021							202	2					
STR Code	Name of Establishment	City & State	Zip Code	Aff Date	Open Date		Chg in Rms	JF	FM	A	мЈ	J	A S	0	N D	JI	- м	A M	J,	JA	s o	N E	J J	FM	1 A	мЈ	J	A S	0 N I
53019	American Inn	McKinney, TX	75069	Jan 2021	Jun 2000	26																							
44347	Best Western Plus McKinney Inn & Suites	McKinney, TX	75069	Jan 2011	Mar 2002	68		• •	•	•	•	•	• •	• •	•	• •	•	• •	• •	•	• •	• •	•	• •	•	• •	•	•	
29753	Closed - Budget Motel	McKinney, TX	75069	Jan 2009	Jun 1974	0																							
59429	Grand Hotel McKinney	McKinney, TX	75069	Apr 2007	Apr 2007	46																							
63863	Hampton by Hilton Inn & Suites McKinney	McKinney, TX	75069	Jun 2015	Jun 2015	79		• •	•	•	•	•	•	• •	•	• •	•	• •	• •	•	• •	• •	•	• •	•	• •	•	,	
16357	McKinney Inn	McKinney, TX	75069	Jun 1952	Jun 1952	38																							
44297	Motel 6 McKinney	McKinney, TX	75069	Mar 2002	Mar 2002	58		• •	•	•	•	•	• •	• •	•	• •	•	• •	• •	•	• •	• •	•	• •	•	• •	•		
63134	TownePlace Suites Dallas McKinney	McKinney, TX	75069	Feb 2016	Feb 2016	88		• •	•	•	• •	•	• •	• •	•	• •	•	• •	• •	•	• •	• •	•	• •	•	• •	•	•	
41060	Comfort Suites McKinney-Allen	McKinney, TX	75070	Mar 2002	Mar 2002	63		• •	•	•	•	•	• •	• •	•	• •	•	• •	• •	•	• •	• •	•	• •	•	• •	•	,	
25797	Days Inn McKinney	McKinney, TX	75070	Jun 1998	Nov 1986	76		• •	•	•	• •	•	• •	• •	•	• •	•	• •	• •	•	• •	• •	•	• •	•	• •	•	•	
33940	Econo Lodge Inn & Suites McKinney	McKinney, TX	75070	Jul 2018	Jan 1997	55		• •	•	•	•	•	• •	• •	•	• •	•	• •	• •	•	• •	• •	•	• •	•	• •	•		
65121	Holiday Inn Express & Suites McKinney - Frisco East	McKinney, TX	75070	Mar 2017	Mar 2017	80		• •	•	•	•	•	• •	• •	•	• •	•	• •	• •	•	• •	• •	•	• •	•	• •	•	,	
57611	Holiday Inn Hotel & Suites McKinney Fairview	McKinney, TX	75070	Sep 2008	Sep 2008	99		• •	•	0	•	•	•	• •	•	• •	•	• •	• •	•	• •	• •	•	• •	•	• •	•	,	
66780	Home2 Suites by Hilton McKinney	McKinney, TX	75070	Jul 2019	Jul 2019	107		• •	•	•	• •	•	• •	• •	•	• •	•	• •	• •	•	• •	• •	•	• •	•	• •	•	•	
60374	La Quinta Inns & Suites McKinney	McKinney, TX	75070	May 2010	May 2010	79		• •	•	•	•	•	• •	• •	•	• •	•	• •	• •	•	• •	• •	•	• •	•	• •	•	,	
1109	Red Roof Inn McKinney	McKinney, TX	75070	Jun 2021	Feb 1981	100		• •	•	•	• •	•	• •	• •	•	• •	•	• •	• •	•	• •	• •	•	• •	•	• •	•	•	
63529	Sheraton Hotel McKinney	McKinney, TX	75070	Feb 2015	Feb 2015	187		• •	•	•	•	•	• •	• •	•	• •	•	• •	• •	•	• •	• •	•	• •	•	• •	•	,	
67358	SpringHill Suites Dallas McKinney/Allen	McKinney, TX	75070	Sep 2019	Sep 2019	125		• •	•		• •	•	• •	• •	•	• •	•	• •	• •	•	• •	• •	•	• •	•	• •	•	,	
33337	Super 8 McKinney/Plano Area	McKinney, TX	75070	Dec 1995	Dec 1995	75		• •	•	•	•	•	0 0	0 0	0	0 0	0	0 0	0 0	)	• •	• •	•	• •	•	• •	•	,	
69937	Tru by Hilton McKinney	McKinney, TX	75070		U/C	84																							
75960	Fairfield Inn & Suites Dallas McKinney	McKinney, TX	75071	Jan 2022	Jan 2022	105																	•	• •	•	• •	•	,	
57417	WoodSpring Suites McKinney	McKinney, TX	75071	Dec 2016	Feb 2008	121		• •	•	•	• •	•	• •	• •	•	• •	•	• •	• •	•	• •	• •	•	• •	•	• •	• •	,	
			Total Prope	rties:	22	1759		Blan	Mon <sup>-</sup> ik - N	thly a o dat	and da ta rec	aily d eiveo	ata re d by S	eceive STR	ed by		a roor	n add	lition c	or drop	o durin	g the	time	period	d of tl	ne rep	oort		

A blank row indicates insufficient data.

#### Tab 4 - Multi-Segmt: McKinney CVB

McKinney CVB For the Month of August 2022

					A	ugust 202	2										Per	cent Cha	nge					
	Oce	cupancy	(%)			ADR				RevPAR			Ос	cupancy	(%)			ADR				RevPAR		
Segment	Trans.	Grp.	Cont.	Total	Trans.	Grp.	Cont.	Total	Trans.	Grp.	Cont.	Total	Trans.	Grp.	Cont.	Total	Trans.	Grp.	Cont.	Total	Trans.	Grp.	Cont.	Total
Allen, TX+	46.2	4.9	0.0	51.1	104.99	116.62	0.00	106.10	48.54	5.69	0.00	54.23	7.9	-16.7	0.0	4.9	4.5	18.3	0.0	5.9	12.8	-1.4	0.0	11.1
Frisco, TX+	45.0	13.3	0.1	58.3	129.16	146.35	70.52	133.01	58.07	19.45	0.05	77.57	8.7	88.6	-91.2	18.5	10.2	11.3	-24.8	11.9	19.8	109.9	-93.4	32.6
Plano, TX+	56.7	10.5	0.0	67.3	98.30	128.60	0.00	103.05	55.76	13.54	0.00	69.30	1.7	50.6	-100.0	5.1	15.5	13.4	-100.0	17.6	17.4	70.8	-100.0	23.7

					Ye	ear To Dat	te										Per	cent Cha	nge					
	Oce	cupancy	(%)			ADR				RevPAR			Ос	cupancy	(%)			ADR				RevPAR		
Segment	Trans.	Grp.	Cont.	Total	Trans.	Grp.	Cont.	Total	Trans.	Grp.	Cont.	Total	Trans.	Grp.	Cont.	Total	Trans.	Grp.	Cont.	Total	Trans.	Grp.	Cont.	Total
Allen, TX+	49.1	10.2	0.0	59.3	109.25	121.48	0.00	111.36	53.60	12.40	0.00	65.99	7.9	49.5	0.0	13.3	15.7	29.2	0.0	18.0	24.9	93.2	0.0	33.7
Frisco, TX+	44.8	17.2	0.0	62.0	137.70	152.13	77.08	141.65	61.70	26.09	0.03	87.83	10.7	53.5	-80.0	19.5	20.3	25.1	-10.7	22.2	33.2	92.0	-82.2	46.1
Plano, TX+	58.0	12.3	0.0	70.2	97.99	126.66	0.00	103.00	56.82	15.53	0.00	72.35	5.2	59.5	-100.0	10.4	20.8	35.1	-100.0	25.3	27.1	115.4	-100.0	38.4

A blank row indicates insufficient data.

#### Tab 5 - Multi-Segment: McKinney CVB

McKinney CVB

For the month of: August 2022

				Curi	rent Month -	August 202	22 vs Au	gust 2021	l							Ye	ar to Date - A	ugust 2022	2 vs Aug	ust 2021						Parti	cipation
	Occ	%	AD	R	RevP	AR	F	Percent C	hange fr	om Aug	ust 2021		Occ	:%	AD	R	RevP	AR		Percent	Change	from YT	D 2021		Prop	erties	Rooi
	2022	2021	2022	2021	2022	2021	Осс	ADR	RevPAR	Room Rev	Room Avail	Room Sold	2022	2021	2022	2021	2022	2021	Осс	ADR	RevPAR	Room Rev	Room Avail	Room Sold	Census	Sample	Census
McKinney, TX+	63.8	63.2	89.01	86.10	56.78	54.38	1.0	3.4	4.4	11.4	6.7	7.7	70.0	64.9	92.11	81.29	64.47	52.78	7.8	13.3	22.1	30.3	6.7	15.0	20	17	1675
Tier 1+	59.4	58.9	113.59	110.29	67.43	64.94	0.8	3.0	3.8	20.8	16.3	17.3	67.8	63.6	116.11	103.02	78.74	65.51	6.6	12.7	20.2	39.8	16.3	24.1	7	6	748
Tier 2+	56.0	57.0	92.58	94.83	51.85	54.07	-1.8	-2.4	-4.1	-4.1	0.0	-1.8	64.8	60.8	96.93	86.65	62.77	52.68	6.5	11.9	19.2	19.2	0.0	6.5	5	5	378
City of Georgetown, TX+	69.9	64.2	106.54	97.59	74.48	62.67	8.9	9.2	18.8	18.8	0.0	8.9	69.1	65.1	111.89	92.49	77.35	60.22	6.2	21.0	28.5	28.5	0.0	6.2	11	10	940
City of Edmond, OK+	61.7	61.6	77.10	72.04	47.58	44.34	0.3	7.0	7.3	7.3	0.0	0.3	61.5	60.1	80.36	72.19	49.44	43.42	2.3	11.3	13.9	13.9	0.0	2.3	15	9	1138
City of Allen, TX+	51.1	48.7	106.10	100.21	54.23	48.81	4.9	5.9	11.1	11.1	0.0	4.9	59.3	52.3	111.36	94.37	65.99	49.34	13.3	18.0	33.7	33.7	0.0	13.3	10	10	1330
City of Plano, TX+	67.3	64.0	103.05	87.59	69.30	56.03	5.1	17.6	23.7	21.3	-1.9	3.1	70.2	63.6	103.00	82.20	72.35	52.29	10.4	25.3	38.4	39.3	0.7	11.2	57	53	7028
City of Frisco, TX+	58.3	49.2	133.01	118.84	77.57	58.50	18.5	11.9	32.6	32.9	0.3	18.8	62.0	51.9	141.65	115.87	87.83	60.10	19.5	22.2	46.1	47.5	0.9	20.7	28	27	3785

A blank row indicates insufficient data.

2022 © CoStar Group. This STR Report is a publication of STR, LLC and STR Global, Ltd., CoStar Group companies, and is intended solely for use by paid subscribers. The information in the STR Report is provided on an "as is" and "as available" basis and should not be construed as investment, tax, accounting or legal advice. Reproduction or distribution of this STR Report, in whole or part, without written permission is prohibited and subject to legal action. If you have received this report and are NOT a subscriber to this STR Report, please contact us immediately. Source: 2022 STR, LLC / STR Global, Ltd. trading as "STR".

Rooms

Sample

#### Tab 6 - Response Tier 1+: McKinney CVB

McKinney CVB

For the Month of August 2022

							20	20							2	)21							2	2022						
STR Code	Name of Establishment	City & State	Zip Code	Aff Date	Open Date Roo	Chg ir ms Rms		F	мА	м	JJ	Α	s o	N	DJ	F	мА	м	JJ	J A	s	D N	D	JF	м	A	N J	J	AS	O N D
59429	Grand Hotel McKinney	McKinney, TX	75069	Apr 2007	Apr 2007	46																								
63863	Hampton by Hilton Inn & Suites McKinney	McKinney, TX	75069	Jun 2015	Jun 2015	79	•	•	• •	•	• •	•	•	•	• •	•	•	•	• •	•	• •	•	• •	•	•	• •	•	• •		
57611	Holiday Inn Hotel & Suites McKinney Fairview	McKinney, TX	75070	Sep 2008	Sep 2008	99	•	•	• •	•	• •	•	•	•	• •	•	•	•	• •	•	• •	•	• •	•	•	• •	•	• •	•	
66780	Home2 Suites by Hilton McKinney	McKinney, TX	75070	Jul 2019	Jul 2019	107	•	•	• •	•	• •	•	•	•	• •	•	•	•	• •	•	• •	•	• •	•	•	• •	•	• •	•	
63529	Sheraton Hotel McKinney	McKinney, TX	75070	Feb 2015	Feb 2015	187	•	•	• •	0	• •	•	•	•	• •	•	•	•	• •	•	• •	•	• •	•	•	• •	•	• •	•	
67358	SpringHill Suites Dallas McKinney/Allen	McKinney, TX	75070	Sep 2019	Sep 2019	125	•	•	•	•	• •	•	•	•	• •	•	•	•	• •	•	• •	•	• •	•	•	• •	•	• •		
69937	Tru by Hilton McKinney	McKinney, TX	75070		U/C	84																								
75960	Fairfield Inn & Suites Dallas McKinney	McKinney, TX	75071	Jan 2022	Jan 2022	105																	•	•	•	• •	•	• •		
			Total Prope	erties:	8	332	0	- Mo	onthly	y data	a rece	eived	by S <sup>-</sup>	TR																
							•	- Mo	onthly	y and	daily	data	rece	ived l	by S1	R														
							Bla	ank -	No d	lata r	eceiv	ed by	STR	2																
							Y	- (C	hg in	Rms	s) Pro	perty	has	expe	rience	ed a r	ooma	addit	ion o	r dro	o dur	ing th	ne tim	ne pe	eriod	of th	e rep	ort		

A blank row indicates insufficient data.

#### Tab 7 - Response Tier 2+: McKinney CVB

McKinney CVB

For the Month of August 2022

								2020	)						20	21							202	22					
STR Code	Name of Establishment	City & State	Zip Code	Aff Date	Open Date	Rooms	Chg in Rms	JF	- м	A M	J	JA	s c	) N	DJ	F	MA	м.	J J	A :	s 0	NC	J J	FN	M A	м	JJJ	AS	6 0 N
44347	Best Western Plus McKinney Inn & Suites	McKinney, TX	75069	Jan 2011	Mar 2002	68		• •	•	• •	• •	•	• •	•	• •	•	•	• •	•	• •	•	• •	•	• •	•	• •	•	•	
63134	TownePlace Suites Dallas McKinney	McKinney, TX	75069	Feb 2016	Feb 2016	88		• •	•	• •	• •	•	• •	•	• •	•	•	• •	•	• •	•	• •	•	• •	•	• •	•	•	
41060	Comfort Suites McKinney-Allen	McKinney, TX	75070	Mar 2002	Mar 2002	63		• •	•	• •	•		• •	•	• •	•	•	• •	•	• •	•	• •	•	• •	•	•		•	
65121	Holiday Inn Express & Suites McKinney - Frisco East	McKinney, TX	75070	Mar 2017	Mar 2017	80		• •	•	• •	• •	•	• •	•	• •	•	•	• •	•	• •	•	• •	•	• •	•	• •	•	•	
60374	La Quinta Inns & Suites McKinney	McKinney, TX	75070	May 2010	May 2010	79		• •	•	• •	•	•	• •	•	• •	•	•	• •	•	• •	•	• •	•	• •	•	•	•	•	
			Total Prope	erties:	5	378		0 -	Montl	hly da	ta rec	eived	by S	TR															
								• -	Montl	hly an	d dail	y data	rece	ived l	by ST	R													
								Blan	k - No	o data	recei	ved by	y STF	२															
								Υ -	(Chg	in Rm	ns) Pr	operty	has	expe	rience	ed a ro	oom a	dditic	n or d	drop	during	g the	time	perio	od of	the re	eport		

#### A blank row indicates insufficient data.

## Tab 8 - Response City of Georgetown, TX: McKinney CVB

McKinney CVB

For the Month of August 2022

								202	0						2	2021							20	22					
STR Code	Name of Establishment	City & State	Zip Code	Aff Date	Open Date	Rooms	Chg in Rms		FM	A	мЈ	J	AS	0 1	I D	JF	м	м	J,	JA	s o	) N	DJ	FI	MA	м	J J	A	s o n
39098	Best Western Plus Georgetown Inn & Suites	Georgetown, TX	78626	Dec 2012	Oct 1999	76		•	• •	•	• •	•	•	• •	•	•	• •	•	• •	•	• •	• 1	• •	• •	•	•	•	•	
54107	Comfort Suites Georgetown	Georgetown, TX	78626	Nov 2005	Nov 2005	69		•	•	•	• •	• •	•	• •	•	•	• •	•	• •	•	• •	• •	•	• •	•	•	•	•	
77252	Fairfield Inn & Suites Austin Georgetown	Georgetown, TX	78626		U/C	96																							
64136	Hampton by Hilton Inn & Suites Georgetown/Austin North	Georgetown, TX	78626	May 2020	Jul 2015	78	Y	•	•		• •	• •	•	• •	•	•	• •	•	• •	•	• •	• •	•	• •	•	•	•	•	
72842	Parkway Motel	Georgetown, TX	78626	Jan 1940	Jan 1940	23																							
59935	Candlewood Suites Georgetown	Georgetown, TX	78628	Nov 2011	Nov 2011	71		•	• •	•	• •	• •	•	• •	•	•	• •	•	• •	•	• •	• •	• •	• •	•	• •	•	•	
26603	Days Inn Georgetown	Georgetown, TX	78628	Dec 2016	Dec 1985	98		•	•	•	• •	•	•	• •	•	•	• •	•	• •	•	• •	• •	•	•	•	•	•	•	
60413	Holiday Inn Express & Suites Georgetown	Georgetown, TX	78628	Aug 2010	Aug 2010	74		•	• •	•	• •	• •	•	• •	•	•	• •	•	• •	•	• •	• •	• •	• •	•	• •	•	•	
6130	Motel 6 Georgetown	Georgetown, TX	78628	Aug 2017	Jan 1985	53	Y	•	•	•	• •	•	•	• •	•	•	• •	•	• •	•	• •	• •	•	•	•	•	•	•	
19977	Rodeway Inn Georgetown	Georgetown, TX	78628	May 2019	Jun 1963	58		•	• •	•	• •	• •	•	• •	•	•	• •	•	• •	•	• •	• •	• •	• •	•	• •	•	•	
64795	Sheraton Austin Georgetown Hotel & Conference Center	Georgetown, TX	78628	Jul 2016	Jul 2016	222		•	•	•	• •	• •	•	• •	•	•	• •	•	• •	•	• •	• •	•	• •	•	•	•	•	
69466	WoodSpring Suites Austin Georgetown	Georgetown, TX	78628	Jun 2020	Jun 2020	118					0	•	•	• •	•	•	• •	•	• •	•	• •	• 1	•	• •	•	•	•	•	
			Total Prope	erties:	12	1036		● - Blar	· Mon nk - N	thly a o dat	data re and da ta rece (ms) F	aily da eivec	ata re I by S	ceive TR			room	addit	ion o	r drop	o durir	ng the	e time	perio	od of	the re	eport		

A blank row indicates insufficient data.

#### Tab 9 - Response City of Edmond, OK+: McKinney CVB

McKinney CVB

For the Month of August 2022

								2020	)							2021								2022						
STR Code	Name of Establishment	City & State	Zip Code	Aff Date	Open Date	Rooms	Chg in Rms		- м	A	M J	J	A S	0 N	I D	JF	м	A M	J	JA	s	0 N	D	JF	м	а м	J.	J A	s o	N D
73113	Garden Cottages on Memorial	Edmond, OK	73013	Jun 2017	Jun 2017	69																								
44905	InTown Suites Edmond	Edmond, OK	73013		Jun 1999	121		• •	•	• •	•	• •	•	• •	•	•	• •	•	• •	•	•	• •	•	•	• •	•	• •	•		
32633	Sleep Inn & Suites Edmond Near University	Edmond, OK	73013	Aug 1998	Aug 1998	100		• •	•	• •	•	• •	•	• •	•	•	• •	•	• •	•	•	• •	•	•	• •	•	• •	•		
44902	Stratford House Inn	Edmond, OK	73013	Jun 1984	Jun 1984	40																								
41092	Broadway Suites	Edmond, OK	73034			22																								
3031	Closed - Ramada Plaza Hotel North	Edmond, OK	73034	Mar 2005	Jun 1983	0																								
11310	Executive Inn	Edmond, OK	73034	Dec 2021	Jan 1984	40																								
54366	Fairfield Inn & Suites Edmond	Edmond, OK	73034	Mar 2007	Mar 2007	90		• •	•	• •	•	• •	•	• •	•	•	• •	•	• •	•	•	• •	•	•	• •	•	• •	•		
36130	Hampton by Hilton Inn Oklahoma City/Edmond	Edmond, OK	73034	Jun 1998	Jun 1998	71		• •	•	• •	•	• •	•	• •	•	•	• •	•	• •	•	•	• •	•	•	• •	•	• •	•		
66550	Hilton Garden Inn Edmond Oklahoma City North	Edmond, OK	73034	Dec 2017	Dec 2017	158		• •	•	• •	•	• •	•	• •	•	•	• •	•	• •	•	•	• •	•	•	• •	•	• •	•		
45487	Holiday Inn Express & Suites Edmond	Edmond, OK	73034	Mar 2003	Mar 2003	80		• •	•	• •	•	• •	•	• •	•	•	• •	•	• •	•	•	• •	•	•	• •	•	• •	•		
63950	Home2 Suites by Hilton Edmond	Edmond, OK	73034	Dec 2015	Dec 2015	89		• •	•	• •	•	• •	•	• •	•	•	• •	•	• •	•	•	• •	•	•	• •	•	• •	•		
57714	La Quinta Inns & Suites Edmond	Edmond, OK	73034	Jan 2014	Sep 2009	69		• •	•	• •	•	• •	•	• •	•	•	• •	•	• •	•	•	• •	•	•	• •	•	• •	•		
75839	OYO Hotel Edmond - University of Central Oklahoma	Edmond, OK	73034	Sep 2020	Sep 2020	102													• •	•	•	• •	•	•	• •					
77012	Red Carpet Motel	Edmond, OK	73034			27																								
37190	SureStay Hotel By Best Western Edmond	Edmond, OK	73034	Dec 2020	Jan 2000	60		• •	•	• •	•	• •	•	• •	•	•	• •	•	• •	•	•	• •	•	•	• •	•	• •	•		
			Total Prope	erties:	16	1138		o -	Mont	hly d	ata re	ceive	ed by	STR																
								• -	Mont	hly a	nd da	ily da	ta reo	ceived	d by S	TR														
								Blan	k - Nc	o data	a rece	eived	by S	ΓR																
								Y -	(Chg	in Rı	ms) F	rope	rty ha	s exp	erien	ced a	room	addi	tion c	or dro	p du	ring t	he tin	ne pe	riod o	f the	report	í –		

#### A blank row indicates insufficient data.

## Tab 10 - Response Plano, TX+: McKinney CVB

McKinney CVB

For the Month of August 2022

					1		Chg in						1 1		1 1												1 1	( L			1
TR Code	Name of Establishment	City & State	Zip Code	Aff Date	Open Date		Rms	JF	M   4	а м	J   .	<u>л</u>   д	s	оΝ		JF	-   M		L N	JA	s	оΝ		JF	M	AM	1 J	J	ء ا م	slc	א לכ
	ood Suites Plano North	Plano, TX	75023	-		81	THE	• •	• •	•	• •	•	•	• •	•	• •	•	• •	•	• •	•	•	• •		•	• •	•	• •		1	-
64594 Fairfield I	nn & Suites Dallas Plano North	Plano, TX	75023		Jan 2016	109		• •	• •	•	• •	•	•	•	•	• •	•	• •	•	• •	•	•	• •		• •		•	• •		Т	T
69439 Home2 S	uites by Hilton Plano East North Hwy 75	Plano, TX	75023	Aug 2021	Aug 2021	97														0	•	•	• •	•	• •	•	•	• •	•		
38221 InTown S	uites Plano	Plano, TX	75023	May 2015	Mar 1999	135		• •	• •	•	• •	•	• •	•	•	• •	•	• •	•	• •	•	•	• •	•	• •	•	•	• •	•		
72065 Legacy C		Plano, TX	75023		U/C	200																									
34117 Plano Inn	& Suites	Plano, TX	75023	Sep 2009	Dec 1996	122																									
	ton Plano East North Hwy 75	Plano, TX	75023		U/C	98																									
58087 aloft Hote		Plano, TX	75024	Nov 2008	Nov 2008	136		• •	• •	•	• •	•	•	•	•	• •	•	• •	•	• •	•	•	• •	•	• •	•	•	• •	•		
	Hotels Plano Frisco	Plano, TX	75024	Nov 2014	Nov 2014	129		• •	• •	•	• •	•	•	•	•	• •	•	• •	•	• •	•	•	• •	•	• •	•	•	• •	•		
	I Dallas Plano In Legacy Park	Plano, TX	75024	Dec 1998	Dec 1998	153		• •	• •	•	• •	•	•	•	•	• •	•	• •	•	• •	•	•	• •	•	• •	•	•	• •	>	_	1
	nn & Suites Dallas Plano Frisco	Plano, TX	75024	May 2019	May 2019	120		• •	• 0	•	• •	•	•	•	•	• •	•	• •	•	• •	•	•	• •	•	• •	•	•	• •	•		
	las Plano Granite Park	Plano, TX	75024	Jun 2020	Aug 2014	299	Y	• •	•		• •	•	•	•	•	• •	•	• •	•	• •	•	•	• •	) •	• •	•	•	• •	,	_	1
	uites by Hilton Plano Legacy West	Plano, TX	75024	Dec 2018	Dec 2018	127		• •	• •	•	• •	•	•	•	•	• •	•	• •	•	• •	•	•	• •	•	• •	•	•	• •	•		
77169 Kasa Dall		Plano, TX	75024	Mar 2019	Mar 2019	21				_				_				• •	0	• •	•	•	• •	, •	• •	•	•	• •	,	_	1
	Inn & Suites by Wyndham Plano Legacy Frisco	Plano, TX	75024			106		• •	• •	•	• •	•	•	•	•	• •	•	• •	•	• •	•	•	• •	•	• •	•	•	• •	•		
	allas Plano @ Legacy Town Center	Plano, TX	75024	Sep 2003	Feb 2001	417		• •	• •	•	• •	•	•	•	•	• •	•	• •	•	• •	•	•	• •	•	• •	•	•	• •	,	_	-
	Ilas Plano Hotel, Tapestry Collection by Hilton	Plano, TX	75024	Dec 2018	Dec 2007	176		• •	• •	•	• •	•	•	•	•	• •	•	• •	•	• •	•	•	• •	•	• •	•	•	• •	•	47	
	nce Dallas at Plano Legacy West Hotel	Plano, TX	75024	Jul 2017	Jul 2017	304		• •	• •	•	• •	•	•	•	•	• •	•	• •	•	• •	•	•	• •	•	• •	•	•	• •	,	_	_
	e Inn Dallas Plano Legacy	Plano, TX	75024	Oct 1998	Oct 1998	126		• •	• •	•	• •	•	•	•	•	• •	•	• •	•	• •	•	•	• •	•	• •	•	•	• •	•		
	Signature Plano Frisco Hotel	Plano, TX	75024	Nov 2018	Nov 2018	233		• •	• •	•	• •	•	•	•	•	• •	•	• •	•	• •	•	•	• •	•	• •	•	•	• •	,	_	_
	Simply Suites Plano Frisco	Plano, TX	75024	Dec 2020	Sep 1998	122		• •	• •	•	• •	•	•	•	•	• •	•	• •	•	• •	•	•	• •	•	• •	•	•	• •	•		
	Suites Dallas Plano/Frisco	Plano, TX	75024	Mar 2015	Mar 2015	152		• •	• •	•	• •	•	•	•	•	• •	•	• •	•	• •	•	•	• •	•	• •	•	•	• •	,	_	-
	e Suites Plano Frisco	Plano, TX	75024	Jun 2015	Jun 2015	101		• •	• 0	•	• •	•	•	•	•	• •	•	• •	•	• •	•	•	• •	•	• •	•	•	• •	•		
69308 StayOvr L	• .	Plano, TX	75024	Jul 2017	Jul 2017	55				_		_		_		_				_		_							_	_	_
	ace Suites Dallas Plano/Legacy	Plano, TX	75024	Jan 2000	Jan 2000	104	Y	• •	• •	•	• •	•	•	•	•	• •	•	• •	•	• •	•	•	• •	•	• •	•	•	• •	•		
	Inn & Suites Plano	Plano, TX	75074	May 2017	Oct 1987	97		• •	• •	•	• •	•	•	•	•	• •	•	• •	•	• •	•	•	• •	•	• •	•	•	• •	•	_	1
	ood Suites Dallas Plano East Richardson	Plano, TX	75074	Jul 2009	Jul 2009	92		• •	• •	•	• •	•	•	•	•	• •	•	• •	•	• •	•	•	• •	•	• •	•	•	• •	•		
	Suites Plano - Dallas North	Plano, TX	75074	May 2008	May 2008	76		• •	• •	•	• •	•	•	•	•	• •	•	• •	•	• •	•	•	• •	•	• •	•	•	• •	,	_	_
		Plano, TX	75074	Jul 2020	Oct 2016	132	Y	• •	•		•	•	•	•	•	• •	•	• •	•	• •	•	•	•	•	• •	•	•	• •	•		
	by Hilton Inn & Suites Dallas/Plano Central	Plano, TX	75074	May 2020	Jul 2018	101	Y	• •	•	•	• •	•	•	•	•	• •	•	• •	•	• •	•	•	• •	•	• •	•	•	• •	,	_	1
	•	Plano, TX	75074	Dec 2014	Dec 2014	114		• •	• •	•	• •	•	•	•	•	• •	•	• •	•	• •	•	•	• •	•	• •	•	•	• •	•		
	n Express & Suites Plano East	Plano, TX	75074	Jan 2019	Jan 2019	122		• •	• •	•	• •	•	•	•	•	• •	•	• •	•	• •	•	•	• •	•	• •	•	•	• •	,	_	-
	n Express Dallas Plano North	Plano, TX	75074		U/C	105																									
	uites by Hilton Plano Richardson	Plano, TX	75074		Mar 2018	125		• •	• •	•	• •	•	•	•	•	• •	•	• •	•	• •	•	•	• •	•	• •	•	•	• •	•	_	1
	od Suites by Hilton Plano Richardson	Plano, TX	75074	Sep 2003	Sep 2003	108		• •	• •	•	• •	•	•	•	•	• •	•	• •	•	• •	•	•	• •	•	• •	•	•	• •	•		
	allas - Plano Northeast	Plano, TX	75074	Feb 1990		113		• •	• •	•	• •	•	•	•	•	• •	•	• •	•	• •	•	•	• •	•	• •	•	•	• •	,	_	_
1038 Plano Eas		Plano, TX	75074	Oct 2022	Jun 1984	0	Y	• •	• •	•	• •	•	•	•	•	• •	•	• •	•	• •	•	•	• •	•	• •	•					
	CHO by Wyndham Plano	Plano, TX	75074	-	U/C	124						_		_		_		_		_		_							_	_	_
	n & Suites Plano East Richardson	Plano, TX	75074	Dec 2015	May 1983	89		• •	• •	•	• •	•	•	•	•	• •	•	• •	•	• •	•	•	• •	•	• •	•	•	• •	•		
5201 Red Roof		Plano, TX	75074	Jun 2018	Sep 1980	111		• •	• •	•	• •	•	•	•	•	• •	•	• •	•	• •	•	•	• •	•	• •	•	•	• •	,	_	_
	e Inn Dallas Plano Richardson	Plano, TX	75074		Jan 2017	129		• •	• •	•	• •	•	•	•	•	• •	•	• •	•	• •	•	•	• •	•	• •	•	•	• •	•	47	
66599 Studio 6 F		Plano, TX	75074	Jul 2017	Jul 2017	91		• •	• •	•	• •	•	•	•	•	• •	•	• •	•	• •	•	•	• •	•	• •	•	•	• •	,	_	_
	Plano/Dallas Area	Plano, TX	75074	Jan 1996	Jan 1996	102		• •	• •	•	• •	•	•	•	•	• •	•	• •	•	• •	•	•	• •	•	• •	•	•	• •	•		
	Plus Hotel by Best Western Plano	Plano, TX	75074	Jun 2022	Aug 1995	85		• •	• •	•	• •	•	•	•	•	• •	•	• •	•	• •	•	•	• •	•	• •	•	•	• •	,	-	-
		Plano, TX	75074	Jun 2020	Dec 2019	86	Y	• •	•		• •	•	•	•	•	• •	•	• •	•	• •	•	•	• •	•	• •	•	•	• •	•		
	ing Suites Dallas Plano Central Legacy Drive	Plano, TX	75074	Jun 2019	Jun 2019	122		• •	• •	•	• •	•	•	•	•	• •	•	• •	•	• •	•	•	• •	•	•	•	•	• •	,	-	-
34073 Days Inn		Plano, TX	75075	Jan 1997	Jan 1997	62		• •	• •	•	• •	•	•	•	•	• •	•	• •	•	• •	•	•	• •	•	• •	•	•	• •	•		
	e Inn Dallas Plano Richardson @ Coit Road	Plano, TX	75075	Mar 2018	Mar 2018	121		• •	• •	•	• •	•	•	•	•	• •	•	• •	•	• •	•	•	• •	<b>,</b> •	•	•	•	• •	,	-	-
		Plano, TX	75075	Mar 2007	Mar 2007	112		• •	• •	•	• •	•	•	•	•	• •	•	• •	•	• •	•	•	• •	•	• •	•	•	• •	•		
		Plano, TX	75093			149		• •	• •	•	• •	•	•	•	•	• •	•	• •	•	• •	•	•	• •	<b>,</b> •	•	•	•	• •	,	-	-
	•	Plano, TX	75093	0		123		• •	• •	•	• •	•	•	•	•	• •	•	• •	•	• •	•	•	• •	•	• •	•	•	• •	•		
		Plano, TX	75093	Apr 2013	Sep 1996	97		• •	• •	•	• •	•	•	•	•	• •	•	• •	•	• •	•	•	• •	•	• •	•	•	• •	,	_	_
	Stay America Dallas - Plano Parkway - Medical C		75093	Aug 2013	Dec 1997	72		• •	• •	•	• •	•	•	•	•	• •	•	• •	•	• •					4						
		Plano, TX	75093	Feb 1997	Feb 1997	99		• •	• •	•	• •	•	•	•	•	• •	•	• •	•	• •	•	•	• •	•	•	•	•	• •	,	-	-
	n Express & Suites Dallas North Tollway North Pl		75093	Jul 2000	Jul 2000	80		• •	• •	•	• •	•	•	•	•	• •	•	• •	•	• •	•	•	• •	•	• •	•	•	• •	•		
	od Suites by Hilton Plano North Dallas	Plano, TX	75093	Apr 1997	Apr 1997	99		• •	• •	•	• •	•	•	•	•	• •	•	• •	•	• •	•	•	• •	, •	•	•	•	• •	,		
37150 Hyatt Plac		Plano, TX	75093	May 2007	Sep 1998	127		•	• 0	•	• •	•	•	•	•	• •	•	• •	•	• •	•	•	• •	•	• •	•	•	• •	•		
	Inns & Suites Dallas Plano West	Plano, TX	75093	Jan 1998	Jan 1998	129		• •	• 0	0	• •	•	•	•	•	• •	•	• •	•	• •	•	•	• •	•	• •	•	•	• •	,		
	/est Plano - Frisco	Plano, TX	75093	May 2006		98		•	• •	•	• •	•	•	•	•	• •	•	• •	•	• •			•	•	• •	•	•	• •	•		
33021 Preston P		Plano, TX	75093	Feb 2021	Jul 1996	131	Y	• •	• 0			-	•		-		-		-		-	-									
		Plano, TX	75093	Feb 2018	Dec 1994	64		• •																							
35566 Studio 6 [	Dallas - Plano Medical Center	Plano, TX	75093	Mar 2014		145		• •		_		_				• •	•	• •	•	• •	•		•	<b>,</b>		) •		• •	<u> </u>		
			Total Prope	erties:	62	7555		∘ - N																							
								• - N	Ionthl	v and	d dailv	/ dat	a rec	eived	l by S	STR															
								Blank			-																				

0000 @ Calter Craim. This CTD Densities and should not be construed as investment to a construction of CTD LLC and CTD Clabel Ltd. Calter Craim commenties, and is intended calculated as an "as is" and "as available" basis and should not be constructed as investment to a construction or "as is" and "as available" basis and should not be constructed as investment to a construction or "as is" and "as available" basis and should not be constructed as investment to a construction or "as is" and "as available" basis and should not be constructed as investment to a construction or "as is" and "as available" basis and should not be constructed as investment to a constructed as investment to a construction or "as is" and "as available" basis and should not be constructed as investment to a construction or "as is" and "as available" basis and should not be constructed as investment to a construction or "as is" and "as available" basis and should not be constructed as investment to a construction of the construction or the construction of th

## Tab 10 - Response Plano, TX+: McKinney CVB

McKinney CVB

For the Month of August 2022

							2020		2021	2022
						Chg in				
STR Code	Name of Establishment				Open Date Roo	ns Rms	J F M A	MJJASOND	JFM	A M J J A S O N D J F M A M J J A S O N D
			•				eport is provided	a on an as is and as available b	sis and shou	ind not be construed as investment, tax, accounting or legal advice. Reproduction of
distribution of t	his STR Report, in whole or part, without written permission is prohibited a	and subject to legal action. If you have r	eceived this rep	ort and are NC	JI a subscriber to this S	TR Report, pleas	e contact us imi	imediately. Source: 2022 STR, LLC	/ STR Global	I, Ltd. trading as "STR".



## Tab 11 - Response Allen, TX+: McKinney CVB

McKinney CVB

For the Month of August 2022

								2020	)							202	21							2	2022							
STR Code	Name of Establishment	City & State	Zip Code	Aff Date	Open Date		Chg in Rms	JF	FM	AI	MJ	J	a s	o	N D	J	FN	/ A	м	JJJ	Α	s	o N	D	JF	= м	A	м	L L	JA	s o r	1 0
59761	Courtyard Dallas Allen At Allen Event Center	Allen, TX	75002	Jan 2010	Jan 2010	228		• •	•	• •	•	•	•	•	•	•	• •	•	• •	• •	•	• •	•	•	•	•	•	•	•	•		
54760	Hampton by Hilton Inn & Suites-Dallas Allen	Allen, TX	75013	Aug 2006	Aug 2006	103		• •	•	• •	•	•	•	•	•	•	• •	•	• •	• •	•	• •	•	•	• •	•	•	•		•		
44891	Hilton Garden Inn Dallas Allen	Allen, TX	75013	Aug 2002	Aug 2002	150		• •	•	• •	•	•	•	•	•	•	• •	•	•	• •	•	• •	•	•	•	•	•	•	•	•		
54270	Holiday Inn Express & Suites Dallas NE Allen	Allen, TX	75013	Jun 2006	Jun 2006	87		• •	•	• •	•	•	•	•	•	•	• •	•	• •	• •	•	• •	•	•	• •	•	•	•		•		
60179	Homewood Suites by Hilton Dallas Allen	Allen, TX	75013	Feb 2010	Feb 2010	114		• •	•	• •	•	•	•	•	•	•	• •	•	• •	• •	•	• •	•	•	•	•	•	•	•	•		
65336	Hyatt Place Dallas Allen	Allen, TX	75013	Jun 2017	Jun 2017	104		• •	•	• •	•	•	•	•	•	•	• •	•	• •	• •	•	• •	•	•	•	•	•	•		•		
58475	La Quinta Inns & Suites Allen at The Village	Allen, TX	75013	Dec 2008	Dec 2008	90		• •	•	• •	•	•	•	•	•	•	• •	•	• •	• •	•	• •	•	•	•	•	•	•	•	•		
67569	Marriott Dallas Allen Hotel & Convention Center	Allen, TX	75013	Aug 2021	Jan 2019	300		• •	•	• •	•	•	•	•	•	•	• •	•	• •	• •	•	• •	•	•	•	•	•	•		•		
33379	Quality Inn Allen - Plano East	Allen, TX	75013	Sep 2015	Jul 1996	59		• •	•	• •	•	•	•	•	•	•	• •	•	•	• •	•	• •	•	•	•	•	•	•		•		
75591	Staybridge Suites	Allen, TX	75013		U/C	90																							T			Т
	Tru by Hilton Allen Dallas	Allen, TX	75013	Sep 2020	Sep 2020	95							•	•	•	•	• •	•	•	• •	•	• •	•	•	•	•	•	•	•	•		
		Total Prop	erties:	11	1420		<ul> <li>Monthly data received by STR</li> <li>Monthly and daily data received by STR</li> <li>Blank - No data received by STR</li> <li>Chg in Rms) Property has experienced a room addition or drop during the time period of the report</li> </ul>																									

#### A blank row indicates insufficient data.

## Tab 12 - Response Frisco, TX+: McKinney CVB

McKinney CVB

For the Month of August 2022

								2020							2021							202	22					
							Chg in																					
STR Code	Name of Establishment	City & State	Zip Code		Open Date		Rms	JF	M	A M	JJ	AS	S 0	ND	JI	= M .	AM	JJ	Α	S O	NL	) J	FN	I A	MJ	J	AS	S O N
	Candlewood Suites Dallas-Frisco NW Toyota Ctr	Frisco, TX		Apr 2019	Apr 2019	83		• •	• •	•	• •	• •	•	• •	• •	•	•	• •	•	•	• •	•	• •	•	• •	•	•	
-	Comfort Suites Frisco	Frisco, TX	75033	Nov 2008	Nov 2008	109		• •	• •	•	• •	• •	•	• •	• •	•	•	• •	•	•	• •	•	• •	•	• •	•	•	
	Courtyard By Marriott Dallas Frisco	Frisco, TX	75033		U/C	158																						
	Hampton by Hilton Inn & Suites Dallas/Frisco North - Fieldh		75033	Apr 2015	Apr 2015	103		• •	• •	•	• •	• •	•	• •	• •	•	•	• •	•	•	• •	•	• •	•	• •	•	•	
	Holiday Inn Express & Suites Dallas-Frisco NW Toyota Std		75033	Feb 2019	Feb 2019	96		• •	•		• •	• •	•	• •	• •	•	•	• •	•	•	• •	•	• •	•	• •	•	•	
	La Quinta Inns & Suites Frisco Fieldhouse North	Frisco, TX	75033	Sep 2020	Sep 2020	100							•	• •	• •	•	•	• •	•	•	• •	•	• •	•	• •	•	•	
	Omni PGA Frisco	Frisco, TX	75033		U/C	500																						
	AC Hotel Dallas Frisco	Frisco, TX	75034			150	Y	• •	•	•	• •	• •	•	• •	• •	•	•	• •	•	•	• •	•	• •	•	• •	•	•	
	aloft Hotel Frisco	Frisco, TX	75034	Dec 2008	Dec 2008	136		• •	• •	•	• •	• •	•	• •	• •	•	•	• •	•	•	• •	•	• •	•	• •	•	•	
	Canopy by Hilton Dallas Frisco Station	Frisco, TX	75034	Jun 2020	Jun 2020	150					• •	• •	•	• •	• •	•	•	• •	•	•	• •	•	• •	•	• •	•	•	
38503	Comfort Inn & Suites Frisco Plano	Frisco, TX	75034	Nov 2014	Jun 1999	61		• •	• •	•	• •	• •	•	• •	• •	•	• •	• •	•	•	• •	•	• •	•	• •	•	•	
65130	Drury Inn & Suites Dallas Frisco	Frisco, TX	75034	Sep 2017	Sep 2017	185		• •	• •	•	• •	• •	•	• •	• •	•	•	• •	•	•	• •	•	• •	•	• •	•	•	
53012	Embassy Suites by Hilton Dallas Frisco Hotel Convention C	Frisco, TX	75034	Apr 2005	Apr 2005	330		• •	• •	•	• •	• •	•	• •	• •	•	•	• •	•	•	• •	•	• •	•	• •	•	•	
47278	Hampton by Hilton Inn & Suites Legacy Park-Frisco	Frisco, TX	75034	Jan 2003	Jan 2003	105		• •	• •	•	• •	• •	•	• •	• •	•	•	• •	•	•	• •	•	• •	•	• •	•	•	
57922	Hilton Garden Inn Dallas Frisco	Frisco, TX	75034	Dec 2008	Dec 2008	102		• •	• •	•	• •	• •	•	• •	• •	•	•	• •	•	•	• •	•	• •	•	• •	•	•	
56401	Holiday Inn Express Frisco Legacy Park Area	Frisco, TX	75034	Jul 2020	Sep 2007	121	Y	• •	• 0			•	•	• •	• •	•	•	• •	•	•	• •	•	• •	•	• •	•	•	
61824	Home2 Suites by Hilton Dallas Frisco	Frisco, TX	75034	Nov 2012	Nov 2012	122		• •	• •	•	• •	• •	•	• •	• •	•	•	• •	•	•	• •	•	• •	•	• •	•	•	
56820	Homewood Suites by Hilton Dallas Frisco	Frisco, TX	75034	Jan 2008	Jan 2008	117		• •	• •	•	• •	• •	•	• •	• •	•	•	• •	•	•	• •	•	• •	•	• •	•	•	
66338	Hotel Indigo Frisco	Frisco, TX	75034	Nov 2017	Nov 2017	110		• •	• •	•	• •	• •	•	• •	• •	•	•	• •	•	•	• •	•	• •	•	• •	•	•	
64657	Hyatt House Dallas Frisco	Frisco, TX	75034	Mar 2016	Mar 2016	132		• •	• •	•	• •	• •	•	• •	• •	•	•	• •	•	•	• •	•	• •	•	• •	•	•	
69549	Hyatt Regency Frisco Dallas	Frisco, TX	75034	Jun 2020	Jun 2020	303					• •	• •	•	• •	• •	•	•	• •	•	•	• •	•	• •	•	• •	•	•	
77292	Kasa Dallas Frisco	Frisco, TX	75034			12										•	•	•	•	•	• •	•	• •	•	0		•	
77282	Kasa Frisco Bridges North Dallas	Frisco, TX		Apr 2022	Apr 2022	10																		0	• •	•	•	
66457	Omni Hotel Frisco	Frisco, TX	75034	May 2020	Jul 2017	300	Y	• •	•	0	• •	• •	•	• •	• •	•	•	• •	•	•	• •	•	• •	•	• •	•	•	
68462	Residence Inn Dallas Frisco	Frisco, TX	75034	Aug 2019	Aug 2019	150		• •	• •	•	• •	• •	•	• •	• •	•	•	• •	•	•	• •	•	• •	•	• •	•	•	
57216	Sheraton Hotel Stonebriar	Frisco, TX	75034	Mar 2008	Mar 2008	168		• •	• •	•	• •	• •	•	• •	• •	•	•	• •	•	•	• •	•	• •	•	• •	•	•	
69309	StayOvr Station House Frisco	Frisco, TX		Jul 2017	Jul 2017	10																						
	The Westin Dallas Stonebriar Golf Resort & Spa	Frisco, TX	75034	Oct 2020	Sep 2000	302	Y	• •					•	• •	• •	•	•	• •	•	•	• •	•	• •	•	• •	•	•	
		Frisco, TX	75034	Mar 2021	Mar 2021	118											•	• •	•	•	• •	•	• •	•	• •	•	•	
	Wingate By Wyndham Frisco	Frisco, TX	75035	Jun 2011	Jun 2011	100		• •	• •	•	• •	• •	•	• •	• •	•	•	• •	•	•	• •	•	• •	•	• •	•	•	
			Total Prope		30	4443		o - 1	Nonth	v data	a rece	ived b	v STF	र										_				
								<ul> <li>Monthly data received by STR</li> <li>Monthly and daily data received by STR</li> </ul>																				
								Blank						y	5													
												,		nerie	nced	a room	n addit	ion or	. drop	durin	a the	time	perio	d of t	he re	nort		

A blank row indicates insufficient data.



# How can we assist you?

#### Glossary:

For all STR definitions, please visit www.str.com/data-insights/resources/glossary

#### Frequently Asked Questions (FAQ):

For all STR FAQs, please click here or visit http://www.str.com/data-insights/resources/FAQ

For additional support, please contact your regional office.

For the latest in industry news, visit HotelNewsNow.com. To learn more about the Hotel Data Conference, visit HotelDataConference.com.