wisit MCKINNEY Monthly Report May - 2023



Executive Director Report

Visit McKinney Board,

As you will see in the monthly report, April kicked off a busy month for tourism and the Visit McKinney staff. Over the last month, our team has prepared over 380 welcome bags for guests traveling to our community.

The AT&T Byron Nelson, McKinney's most prominent tourism event of the year, took up a significant amount of time as our team prepared for the City of McKinney's vendor booth, promoting McKinney as the 19th hole. I want to thank all the volunteers who helped make the booth successful. This is a total team effort, and we had staff from the following department's work shifts - City Managers Office, Communications and Marketing, McKinney Community Development Corporation, Parks and Recreation, Main Street, and Visit McKinney.

Right before the Byron Nelson, our team partnered with Mayor Fuller and Maylee to welcome the Community Leaders of America Conference to McKinney. I received feedback from the President of CLA and Mayor Fuller that McKinney was one of the most welcoming communities they have been to and that the Visit McKinney team was the most helpful and thorough CVB staff they have worked with out of all their conference locations. Kudos to our team for living up to our new vision of being "the most welcoming gem in Texas."

Finally, I want to officially recognize and welcome the new and returning members of City Council: Rick Franklin, Patrick Cloutier, and newly elected Michael Jones. We also say goodbye to Councilman and Mayor Pro Tem, Rainey Rogers and thank him for his service.

Upcoming Major Events:

- KHYI's 27th Annual Texas Music Revolution June 2
- 2nd Annual MillHouse MuralFest June 3
- DCI Drum Battle Event July 24
- 2023 Drum Corps International July 25

Committee Meetings:

- The VM Finance Committee meets the Friday before the monthly board meeting.
- The VM Marketing Committee meets the Monday before the monthly board meetings.
- The VM HR Committee meets on an as-needed basis.











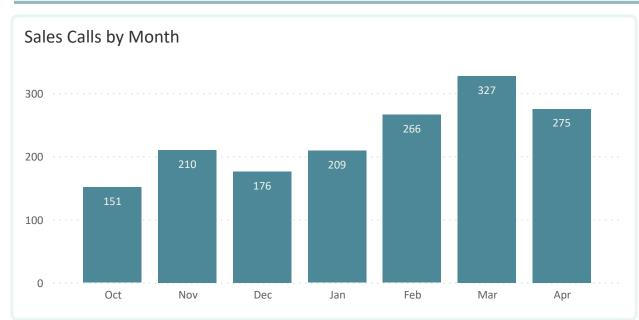


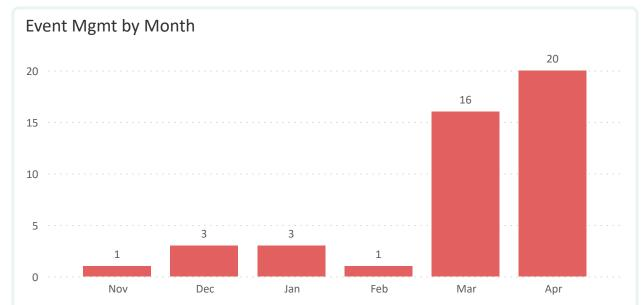
Sales Calls, Event Mgmt & Services, & Partner Check-In 5/18/2023 2:57:10 PM

1615
Sales Calls YTD

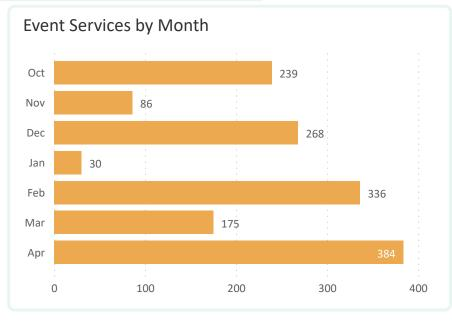
44 Event Mgmt YTD 1,518
Total Welcome Bags YTD

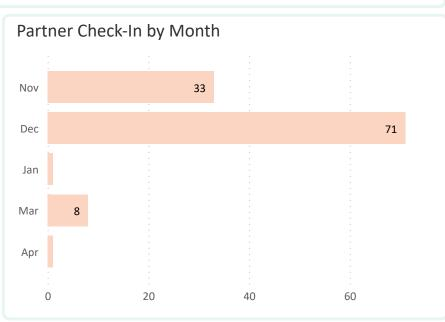
Last Refreshed











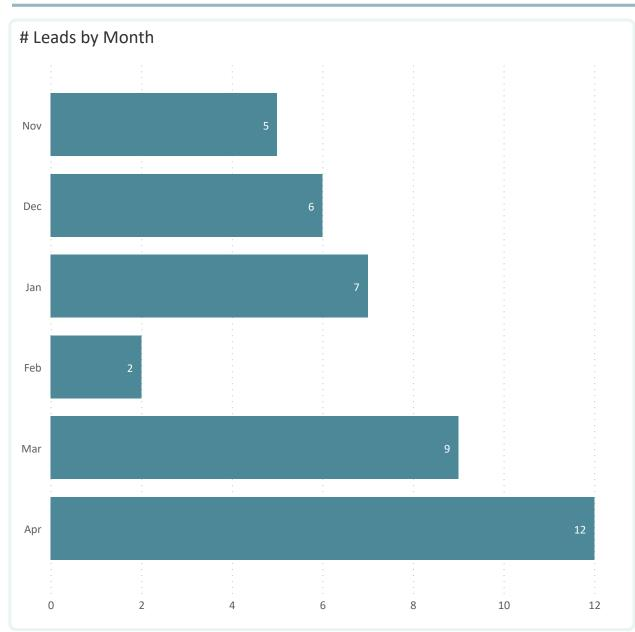


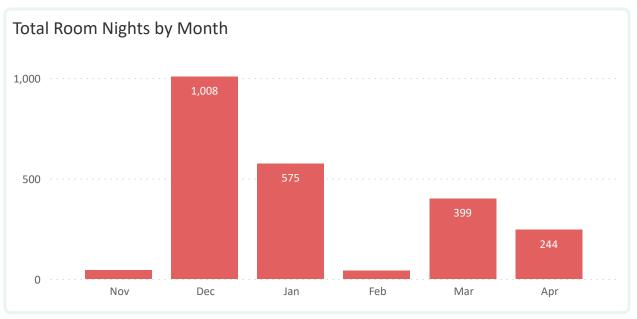
Pickup Report 5/18/2023 2:57:10 PM Last Refreshed

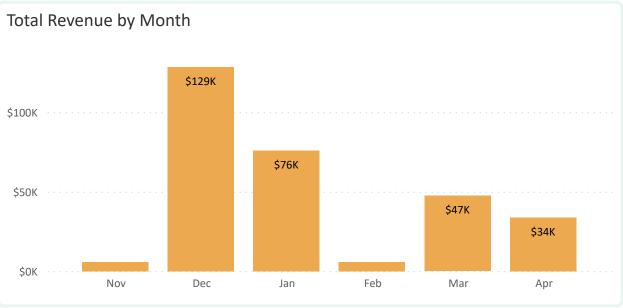
41

2,310
Total Rooms Nights YTD

\$297,287
Total Revenue YTD







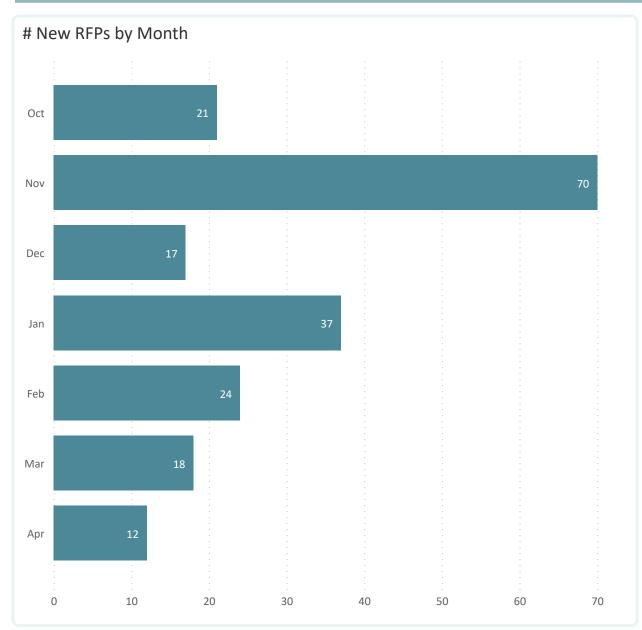


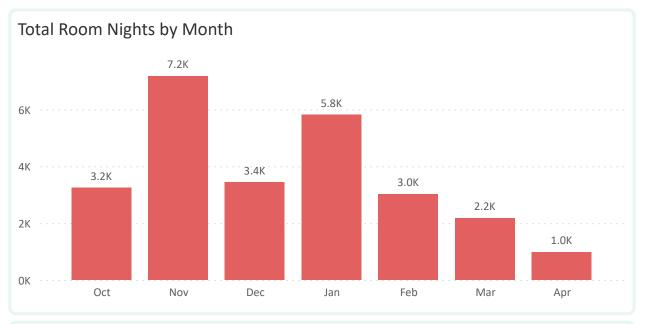
RFPs 5/18/2023 2:57:10 PM

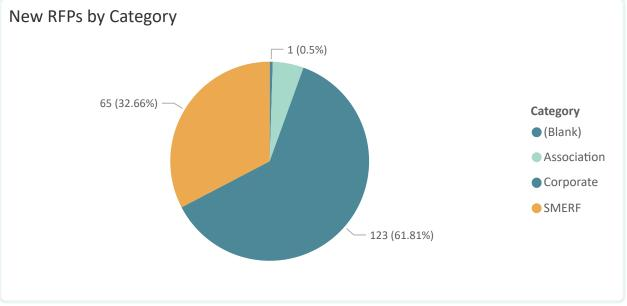
199

25,832











Lost Opportunities
5/18/2023 2:57:10 PM
Last Refreshed

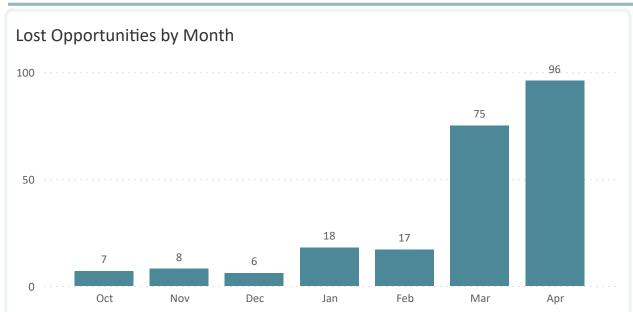
of Attendees

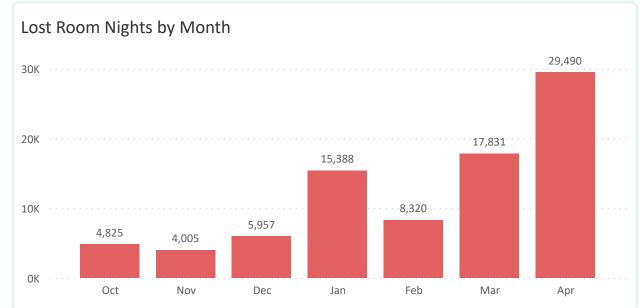
0 3000

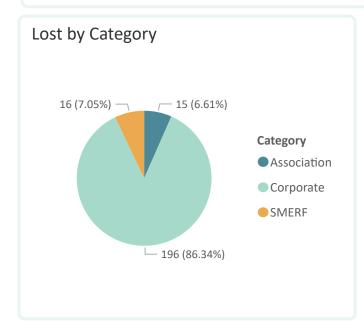
227
Lost Opp YTD

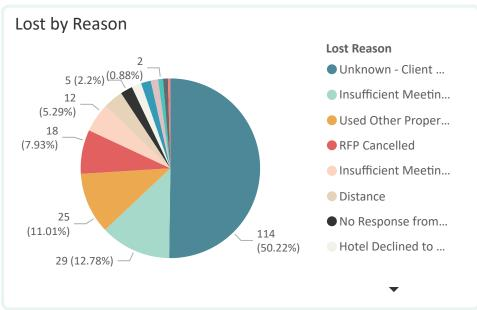
85,816
Lost Room Nights YTD

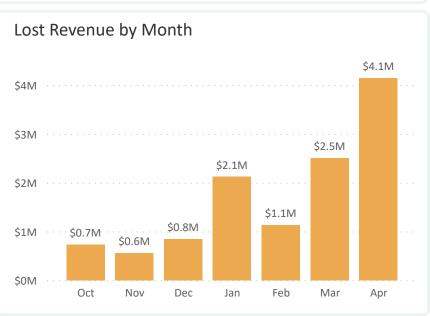
\$12,037,286
Lost Revenue YTD







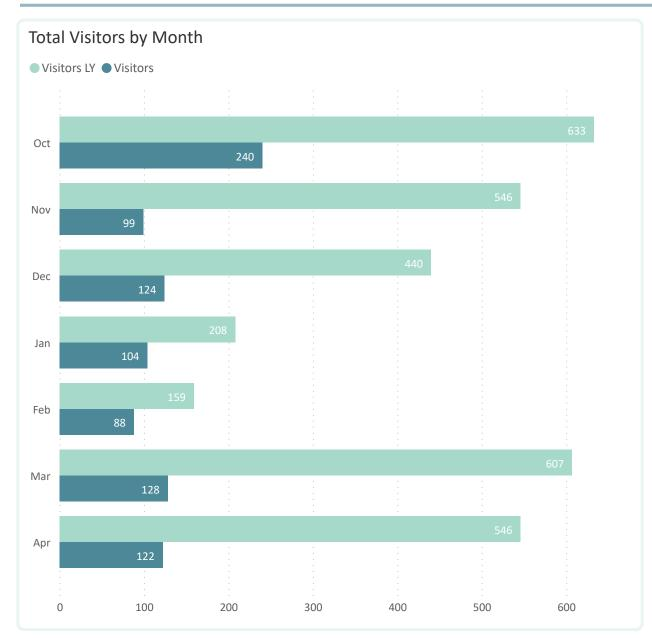


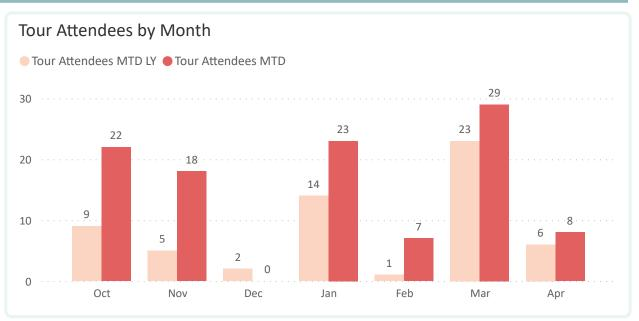




Visitors Center & Tours 5/18/2023 2:57:10 PM Last Refreshed 905 Visitors YTD 107
Tour Attendees YTD







McKinney Market Payments by Month

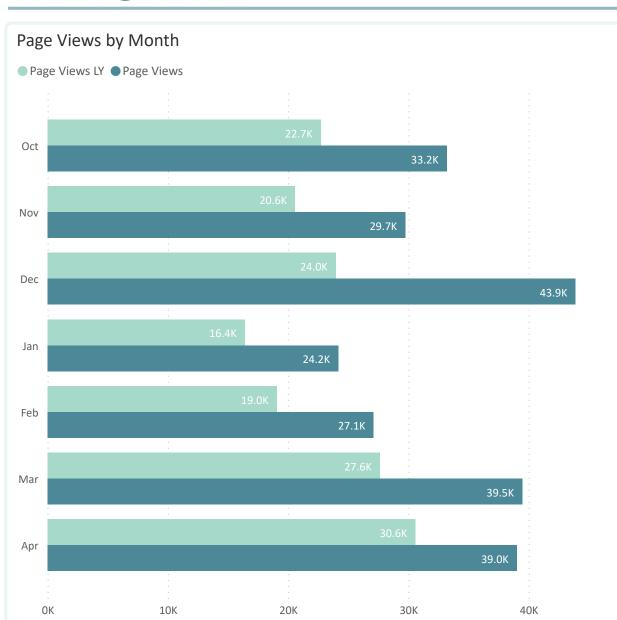


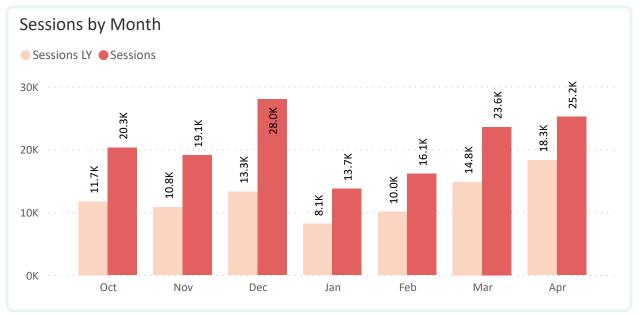
Website 5/18/2023 2:57:10 PM Last Refreshed 236,515
Page Views YTD

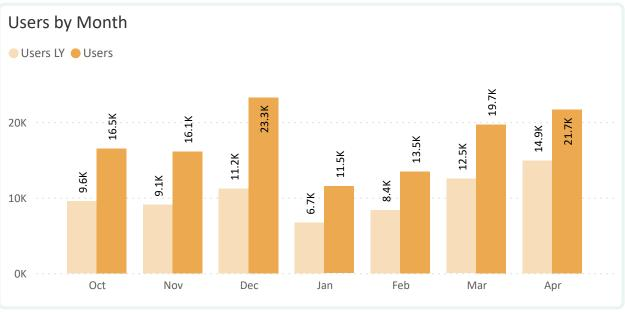
145,837

Sessions YTD

122,220
Users YTD









Oct

Nov

Dec

Facebook & Instagram 5/18/2023 2:57:10 PM

Last Refreshed

Feb

Mar

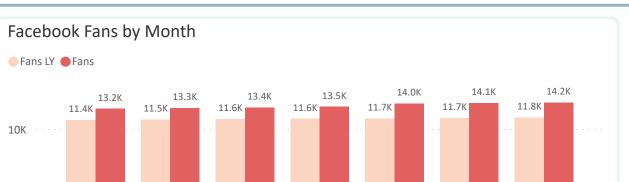
Apr

Current FB Fans

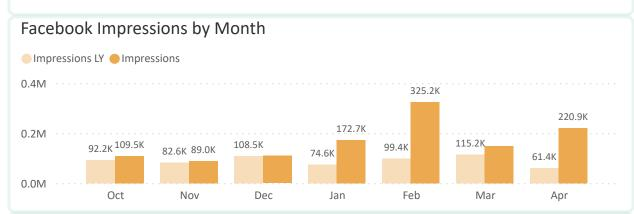
642
FB Posts YTD

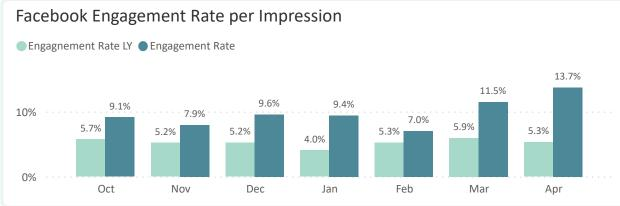
9,341
Current IG Followers

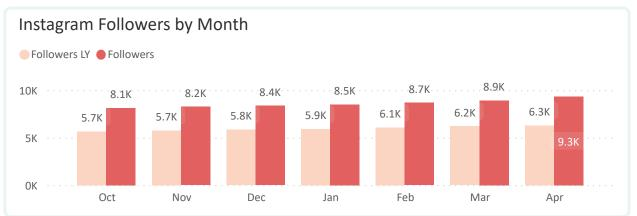
384
IG Posts & Stories YTD

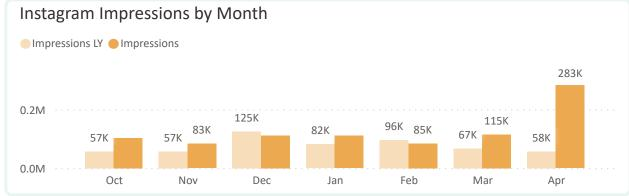


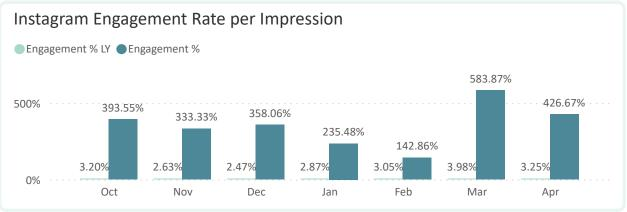
Jan













Visit Widget & YouTube 5/18/2023 2:57:10 PM Last Refreshed

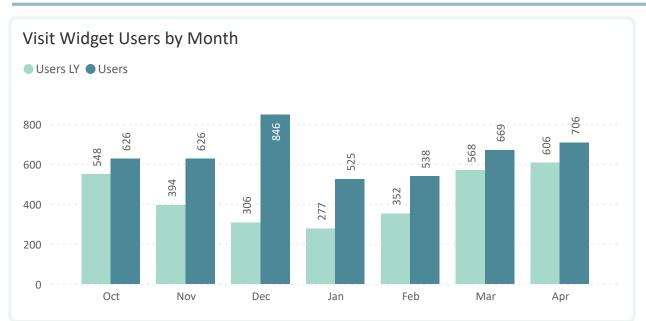
4,536Visit Widget Users YTD

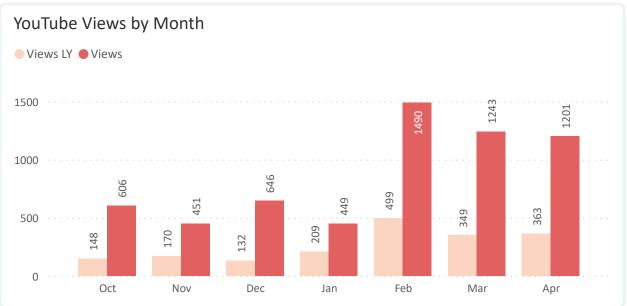
4,356

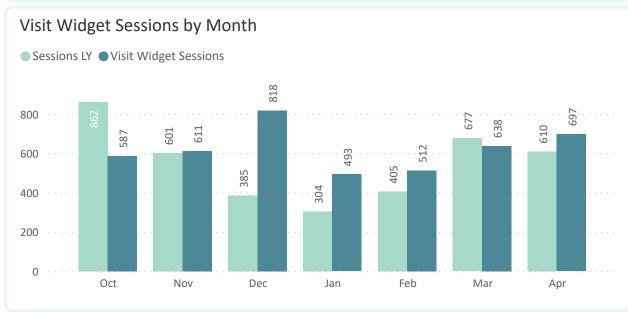
6,086
YouTube Views YTD

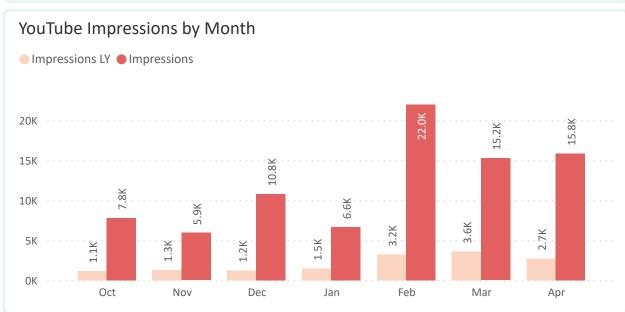
84,146
Impressions YTD

Impressions









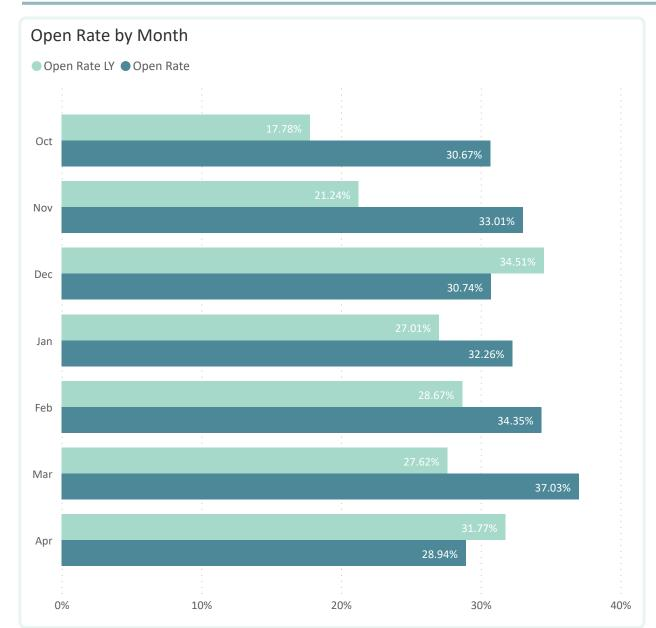


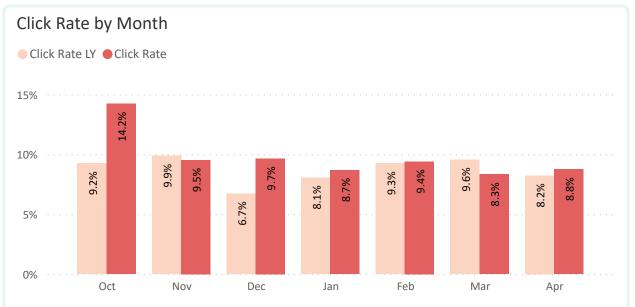
Robly 5/18/2023 2:57:10 PM

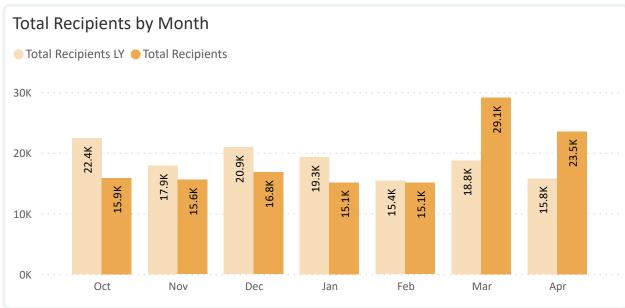
32.70% Open Rate YTD 9.76%

131,096
Total Recipients YTD

Last Refreshed Ope









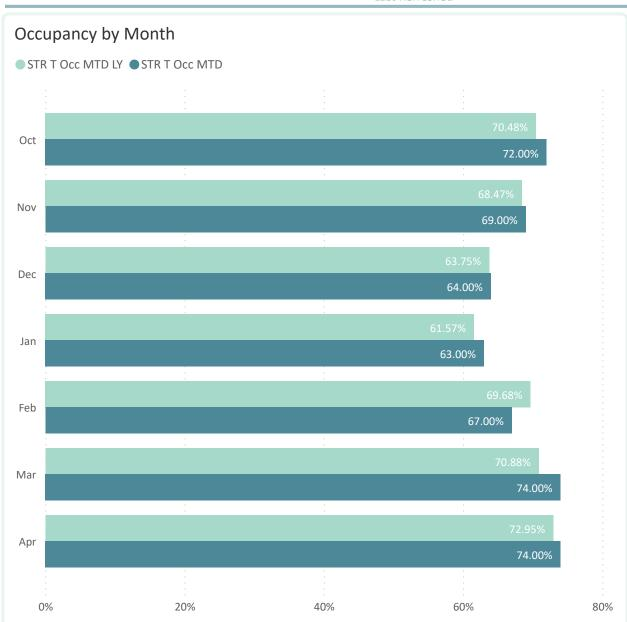
STR Report 5/18/2023 2:57:10 PM Last Refreshed

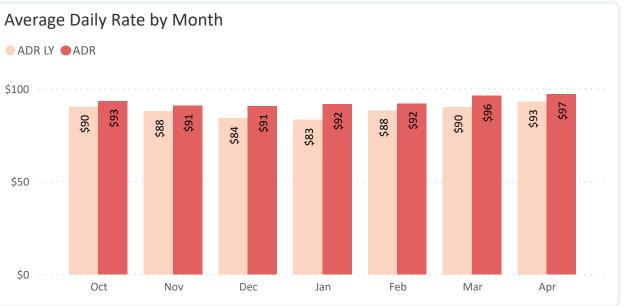
STR Glossary STR FAQ 69.00%
Occupancy YTD

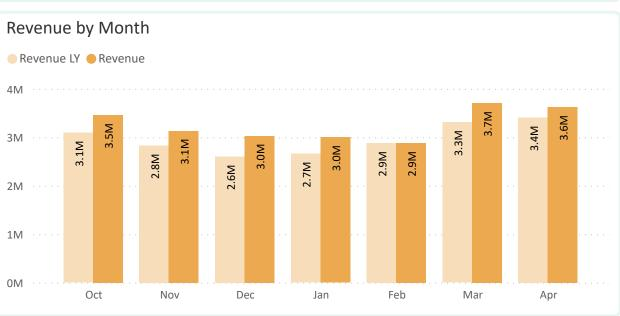
\$93.04 ADR YTD

\$22,845,009.7

Total Revenue YTD









City Occupancy Report 5/18/2023 2:57:10 PM

Last Refreshed

\$1,563,041

39.93%

% Rooms Nights YTD

200,353
Room Nights YTD

